

Christmas Learning Pack Part 1

Thanks for stopping by and downloading my Christmas Learning Pack. Be sure to download Part 2, 3, 4 & Tot Pack.

These printables are provided *FREE* of charge. Please do share my printables. But please remember that all of my printables are for personal use. You cannot claim these printables or sell them as your own. All the printables and pictures are the property of 3 Dinosaurs.

Please DO

Download the files to your computers and print them off for personal use. Direct people to the blog or site when sharing with others. Give proper credit back to 3 Dinosaurs when blogging about our files.

You May Not

Link directly to the pdf file. Alter my files in any way. Store them on your website in any format. Seek to use these to drive traffic to your site or sell them in any way. Print off and sell them to others.

Please remember this is about being Honest.

I reserve the right to change this policy at any time.

Please read the <u>Terms of Use</u>. If you have any questions please let me

know.



Thanks! 3Dinosaurs.com



Graphics: Purchased from <u>Melonheadz Illustrations</u>

Christmas Learning Pack Index

<u>Part 1</u>

3-6 - 3 Part Cards 7-8 - Which One Is Different 9 - What Comes Next? 10-11 - Prewriting Practice 12- Pattern Cards 13-14 – Matching Cards 15-21 – 4 Piece Puzzles 22-25 – 10 Piece Puzzles 26-27 – Unscramble the Word 28 – Label Begging Sound 29-30 - Christmas Writing 31-32 – Mixed up Christmas Sentences 33-35 – Letter Writing C, H, S 36 - Color Addition 37-40 Christmas Acrostic Poems 41-46 – Math pages (Addition, Subtraction, Greater Than/Less than, Counting)

<u>Part 3</u>

3-9 – Writing Pages
10-16 – Trace & Color
17 – Dot the W
18 – Elf Words
19-20 – Elf Math
21- Stocking Color by Subtraction
22 – Color Word Family Lights
23 – Color the Digraph Cookies
24-27 – Stocking & List Writing Paper
28-45 – Describe Items & Writing
46-47 – Label the Items

<u>Part 4</u>

3-4 - Color the Patterns
5- Fill in the Missing Pattern
6-7 - How Many Syllables
8 - Counting & Matching
9 - Roll & Cover
10-14 - Writing Rhyming & Vowel Words
15-19 - Read, color, Trace, Cut & Paste
20-28 - Single word Learning
29-36 - Christmas Word Writing
37 - Measure the Kids
38-41 - ABC Plate Matching
42 - Fill in the Missing ABCs
43 - Shape Matching

<u>Part 2</u>

3-4 – Begging Sounds
5-8 – Wall Cards
9-16 – Trace Begging Sounds
17-20 – Tracing Word
21-24 – Write Word
25 – Color Stocking by Size
26 – Coloring Lights Even & Odd
27 – Count and Color
28-32 – Dot the ABC & Numbers
33-34 – Get Rid of the Extra Letter
35-43 – Roll & Count with Tally & Questions
44-46 – Fill in the Missing Numbers
47-48 – Stocking & Candy Cane Color by Number
49 – Candy Cane Color by Math
50-53 – Write in Letter

Tot Pack

3-8 - Solid Line Prewriting
9-14 - Dashed Line Prewriting
15-16 - Which One is Different
17 - Color the Small Items
18 - Circle the Big Items
19-22 - 2 Part Puzzles
23-25 - Color the Wreath Book
27-28 - Matching Cards
29-31 - 9 Piece Puzzles
32-36 - Christmas Matching
37-38 - Roll & Count
39-40 Shape tracing
41-44 - Dot the Letter S,W, H
45-47 - Lacing Cards
48 - Letter Coloring page S


Created by Cassie @ 3Dinosaurs.com



Created by Cassie @ 3Dinosaurs.com




Created by Cassie @ 3Dinosaurs.com





Created by Cassie @ 3Dinosaurs.com

		THE STATE
bell	light	candle
Mrs. Claus	Santa	Christmas tree
		TICP
fireplace	milk and cookies	elf


Created by Cassie @ 3Dinosaurs.com










Created by Cassie @ 3Dinosaurs.com







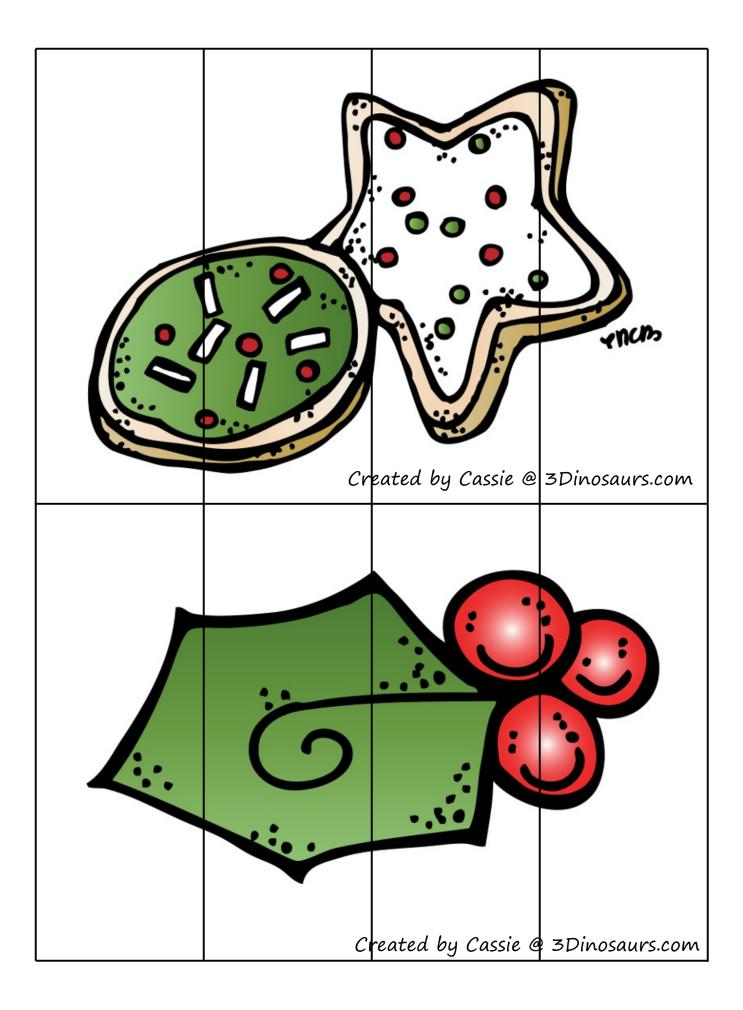
Created by Cassie @ 3Dinosaurs.com

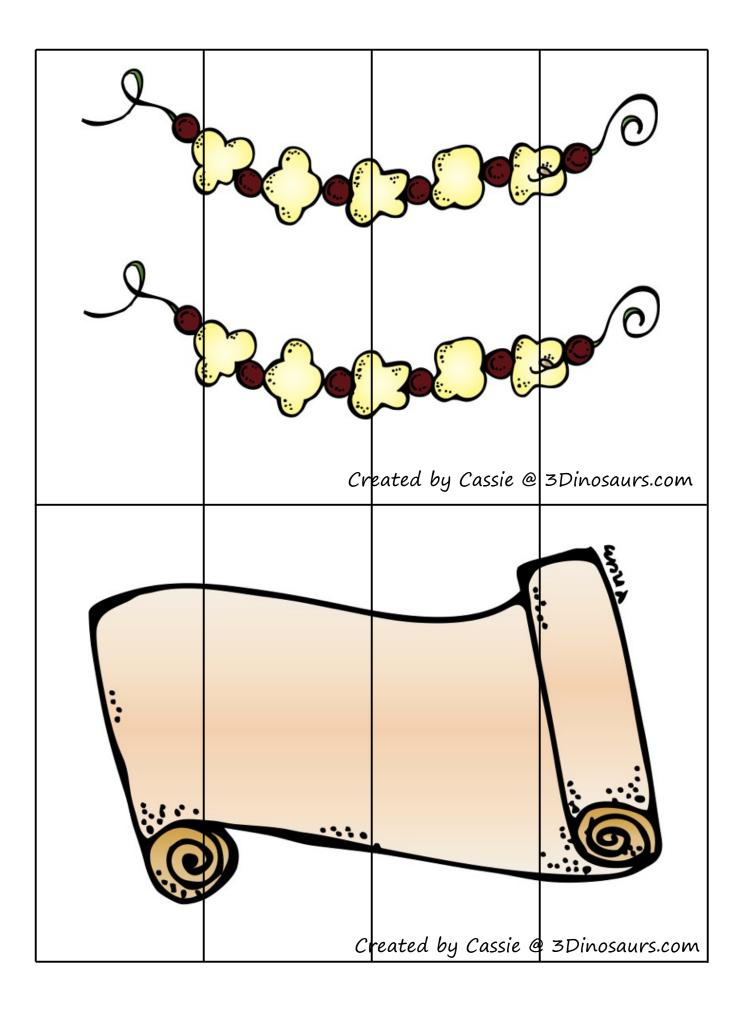



Created by Cassie @ 3Dinosaurs.com

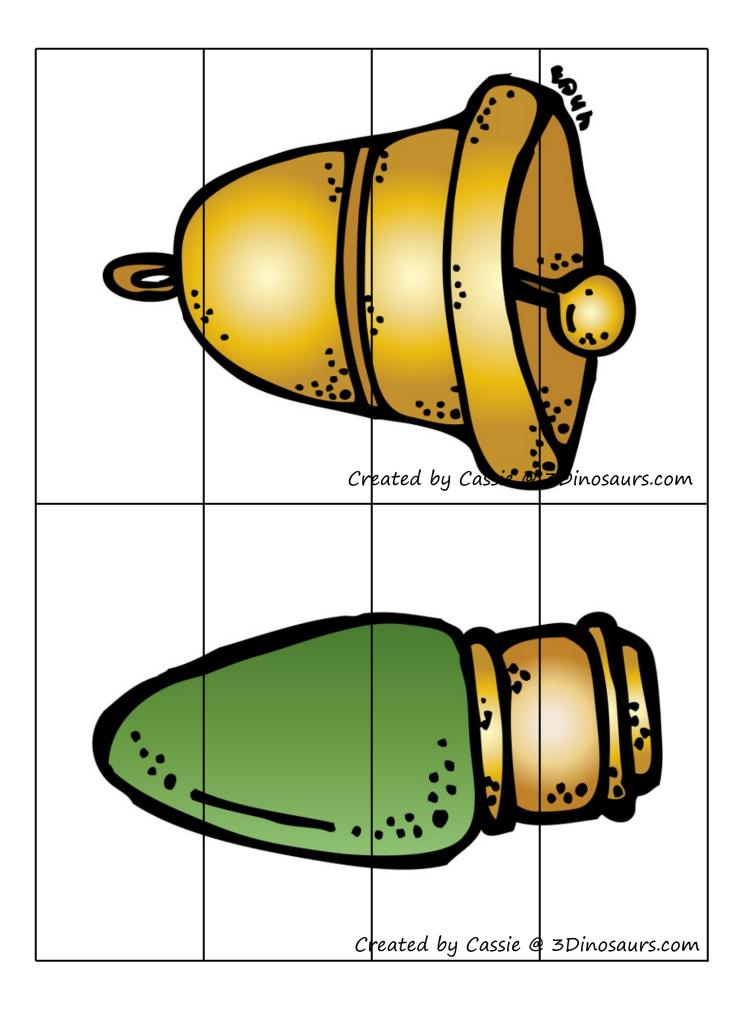


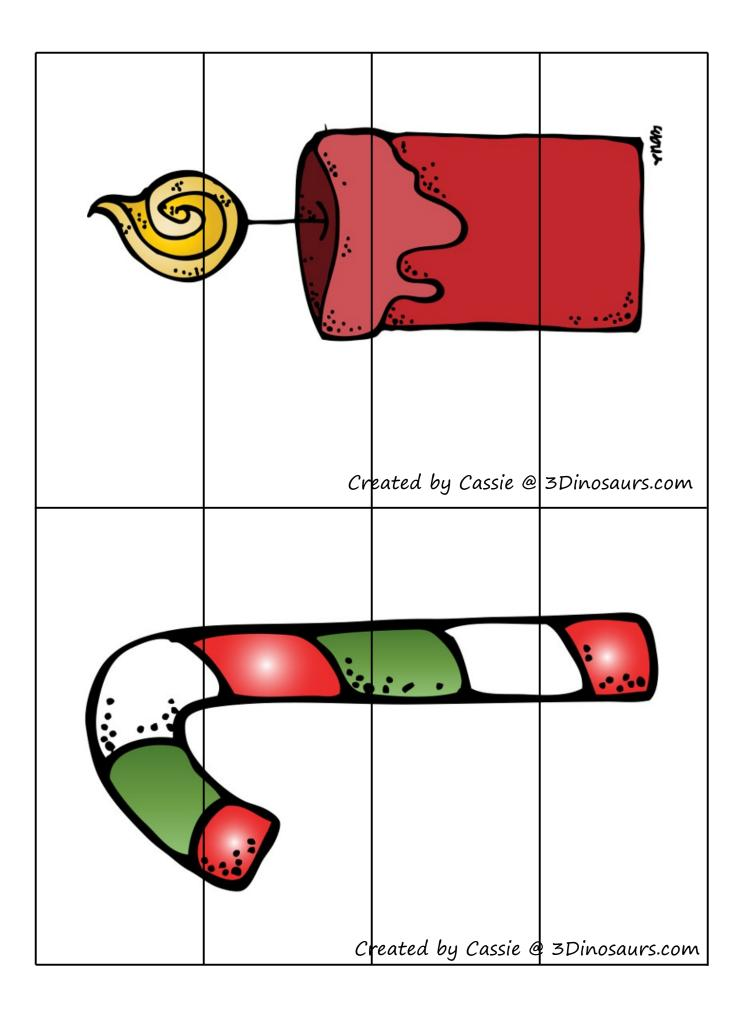
Created by Cassie @ 3Dinosaurs.com




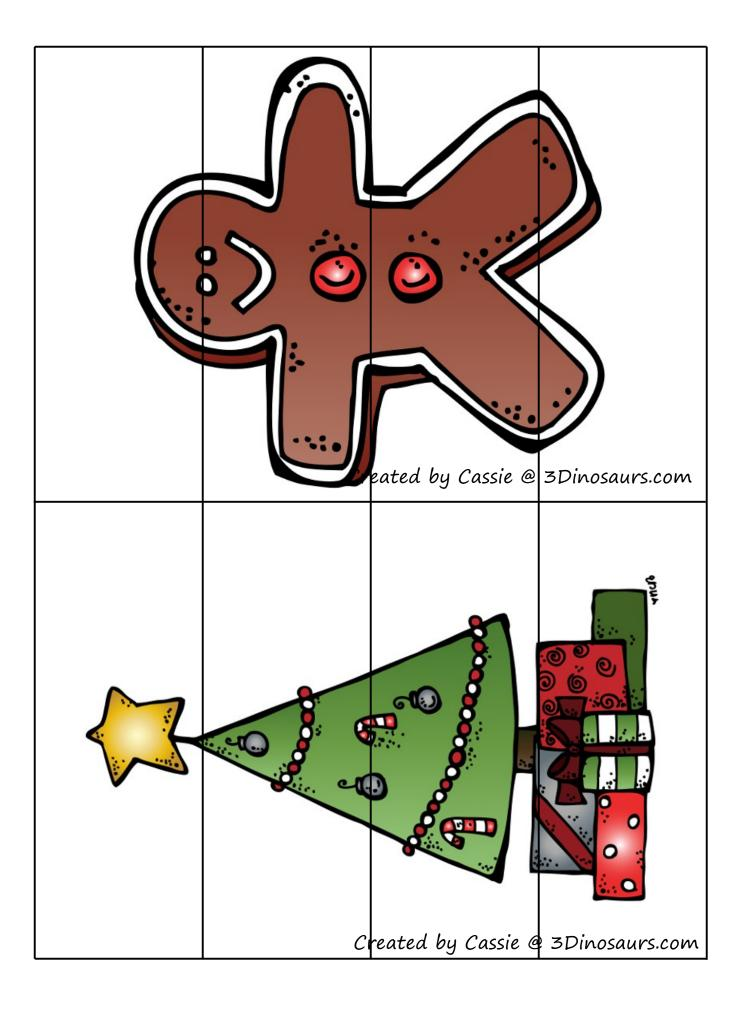





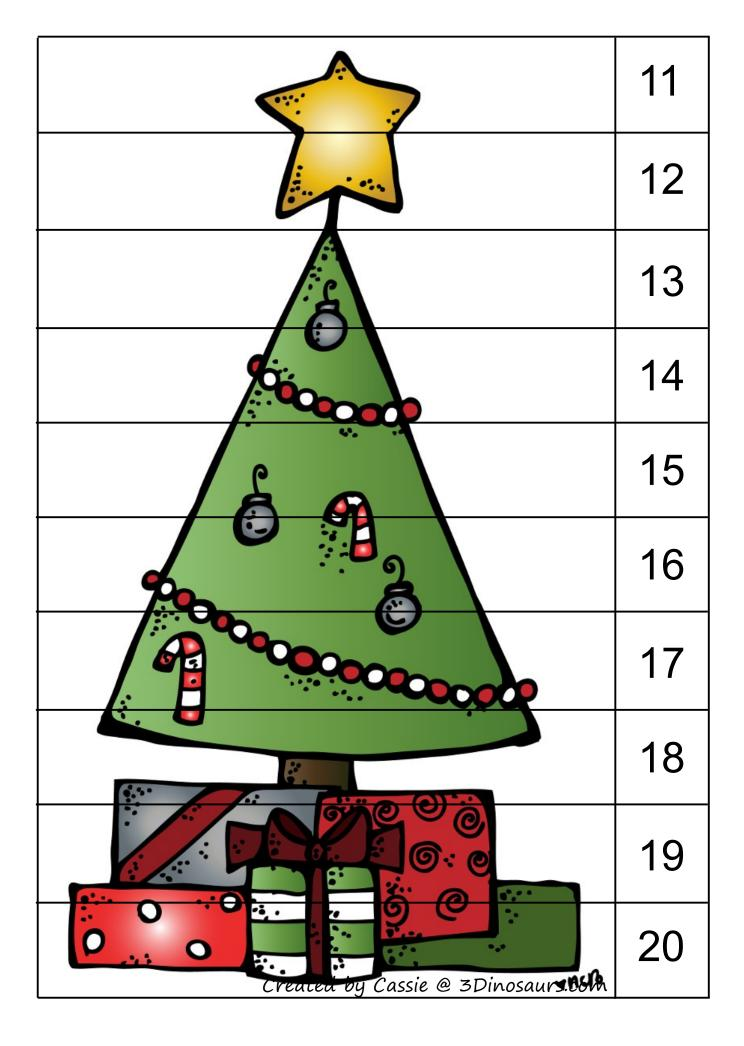










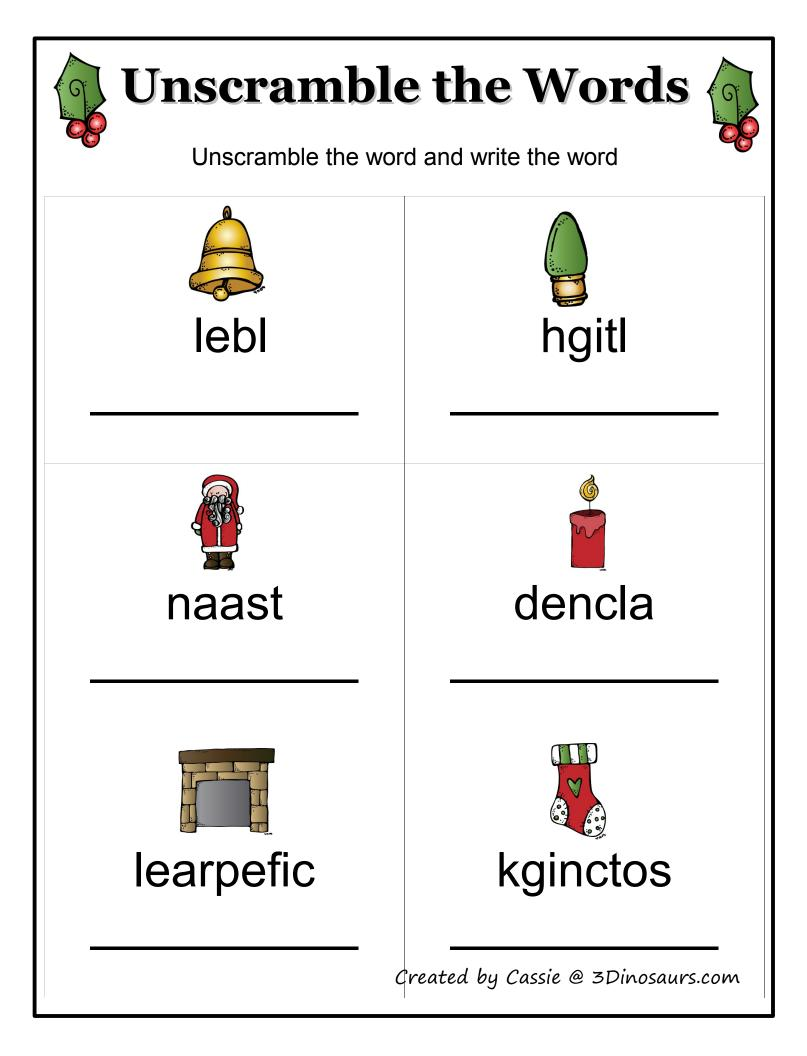


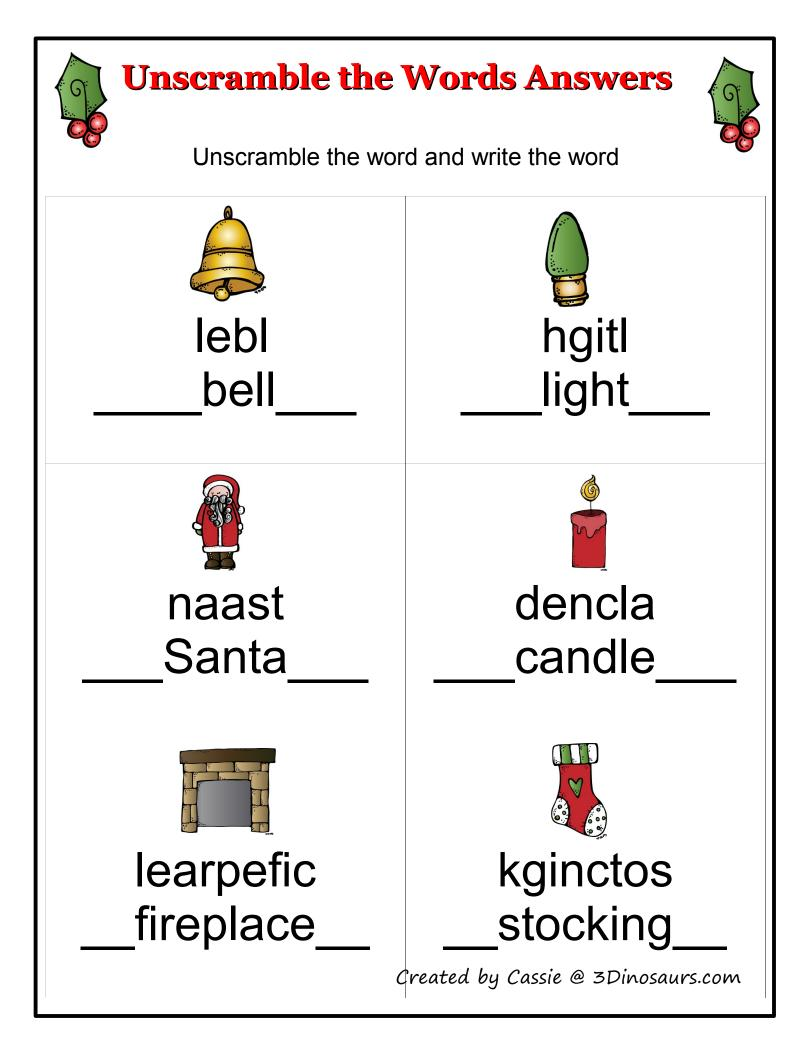


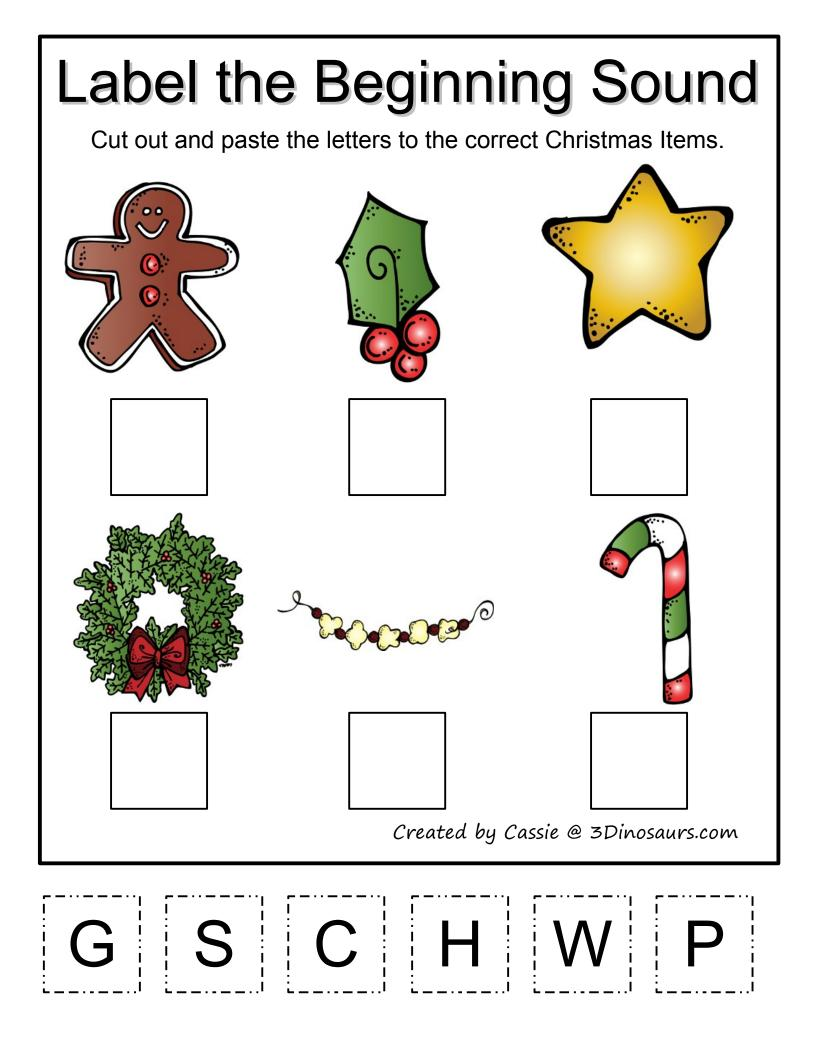


Created by Cassie @ 3Dinosaurs.com







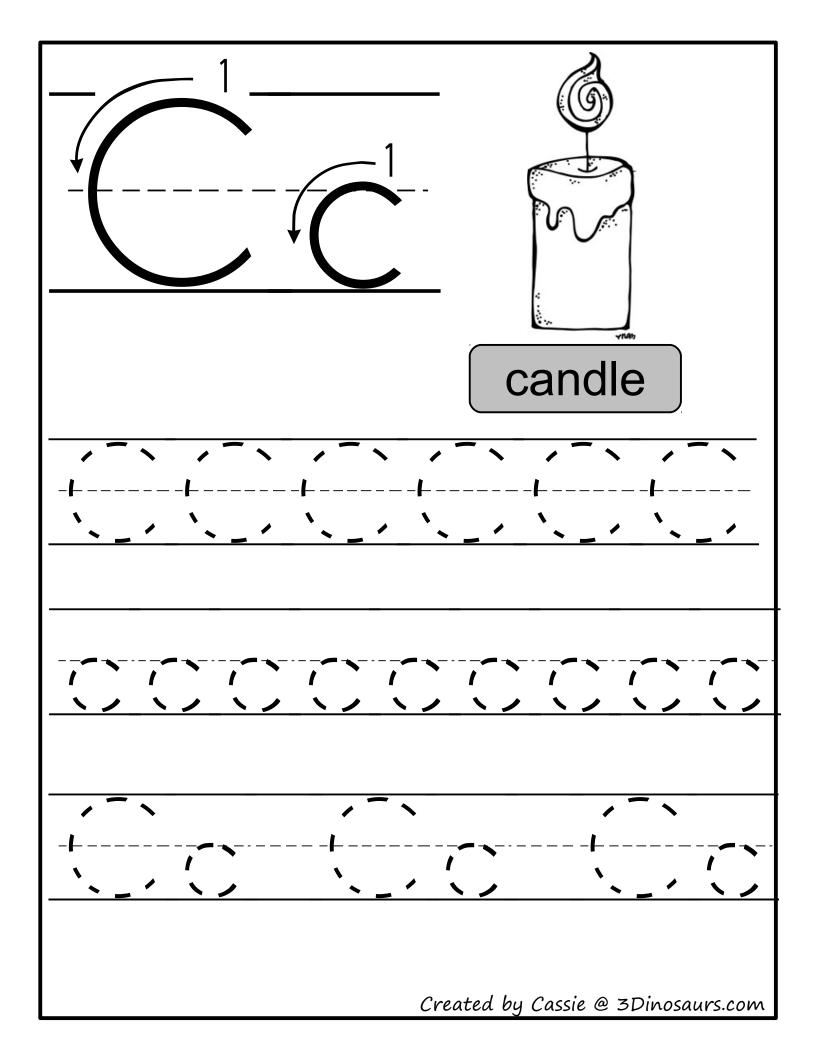


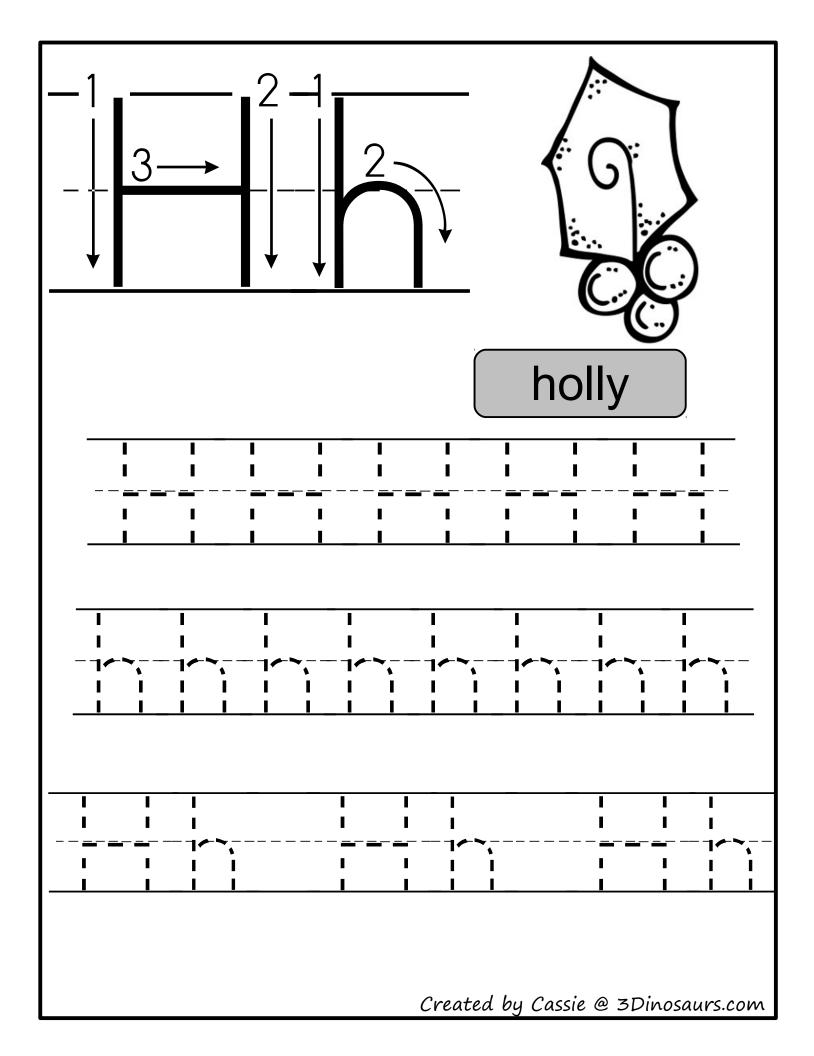
Christmas Writing Read, trace and write the following sentences.
I see holly.
I see a yellow star.
The wreath is round.
Created by Cassie @ 3Dinosaurs.com

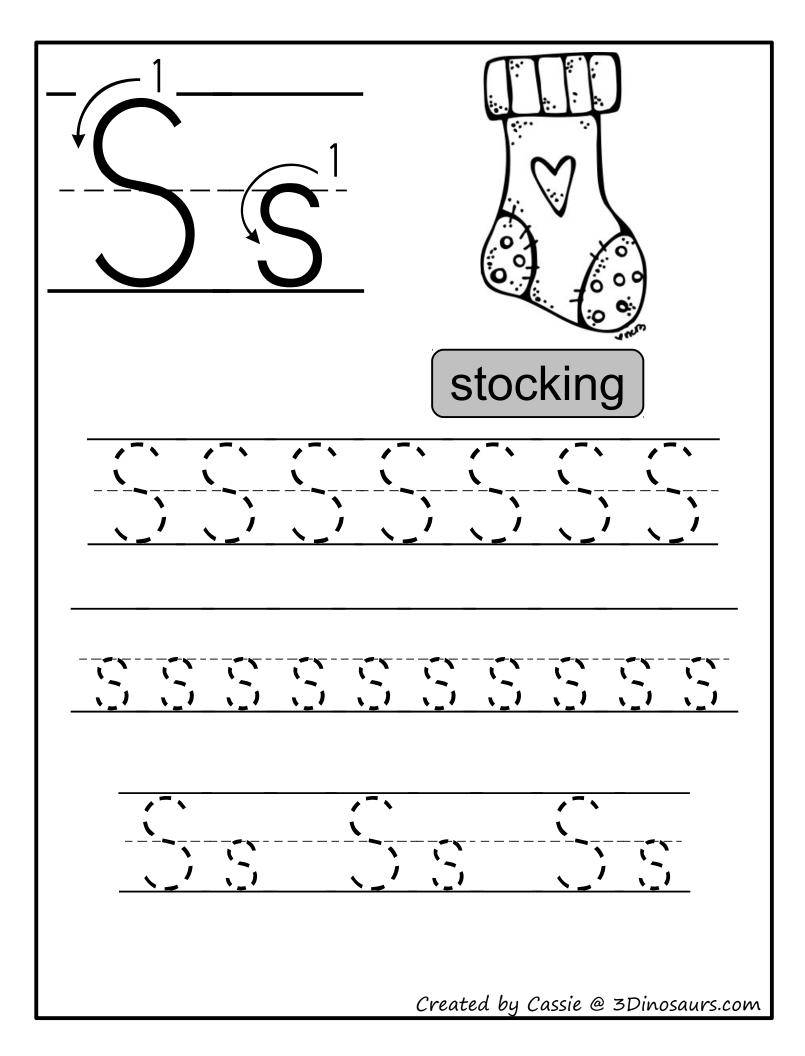
Christmas Writing Read, trace and write the following sentences.
The candle is bright.
The stocking is full.
Santa likes cookies. Santa likes cookies.
Created by Cassie @ 3Dinosaurs.com


Mixed up Christmas Sentences					
Fix these sentences so that they makes sense.					
comes Santa Eve Christmas on					
hung are the by stockings chimney the					
tree the are presents under the					
canes and white are red candy					
are bells the ringing					
Created by Cassie @ 3Dinosaurs.com					

Mixed up Christmas Sentences Answers Fix these sentences so that they makes sense.
comes Santa Eve Christmas on <u>Santa comes on Christmas Eve.</u>
hung are the by stockings chimney the The stockings are hung by the chimney
tree the are presents under the <u>The presents are under the tree.</u>
canes and white are red candy <u>Candy canes are red and white.</u>
are bells the ringing The bells are ringing.
Created by Cassie @ 3Dinosaurs.com









	Christmas Acrostic P Write words using the letters from Christm		S	A
C_			5	
\mathcal{H}				1
R				5
I				×,
<u>S</u> _			Ó	
T_			2 000	0
M				
A				
<u>S</u> _		0	0	10 × 21 × 21
	Created by Cass	ie @ 3Din	osaurs.cov	m

	Christmas Acrostic Poems Write words using the letters from candy cane.
C_	
A	
N	
D	
Y	····
C	
A	
N	
E_	Created by Cassie @ 3Dinosaurs.com

	Christmas Acrostic Poems Write words using the letters from wreath
W	
R	
E	
A	
T	
Н	
	Created by Cassie @ 3Dinosaurs.com

	Christmas Acrostic Poems Write words using the letters from stocking.
S_	
T_	
0	
C_	
K	
I	
N	
G_	
	Created by Casie @ 3Dinosaurs.com

0		>	<	
1	2	3	4	5
6	7	8	9	10
1	2	3	4	5
6	7			10
11	12	13	14	15
				20

