

# Jack & The Beanstalk Part 3

### Thanks for stopping by and downloading my Jack & the Beanstalk

#### Pack. Be sure to download Part 1, 2, & Tot Pack.

These printables are provided *FREE* of charge. Please do share my printables. But please remember that all of my printables are for personal use. You cannot claim these printables or sell them as your own. All the printables and pictures are the property of 3 Dinosaurs.

Please DO

Download the files to your computers and print them off for personal use. Direct people to the blog or site when sharing with others. Give proper credit back to 3 Dinosaurs when blogging about our files.

You May Not

Link directly to the pdf file. Alter my files in any way. Store them on your website in any format. Seek to use these to drive traffic to your site or sell them in any way. Print off and sell them to others.

Please read the <u>Terms of Use</u>. If you have any questions please let me know.

Please remember this is about being Honest.

I reserve the right to change this policy at any time.



3Dinosaurs.com



Graphics: Purchased from <u>Melonheadz Illustrations</u>

# **Jack & the Beanstalk Pack Index**

#### **Part 1**

3-4 – 3 Part Cards		
5 - Which One Is Different		
6 - What Comes Next?		
7-8 - Prewriting Practice		
9 – Pattern Cards		
10-11 Matching Cards		
12-16 – 4 Piece Puzzles		
17-19 – 10 Piece Puzzle		
20-21 – Dot the B & J		
22-23 – Trace the B & J		
24 – Color the Story		
25 – Label the Begging Sound		
26 – What Number Bag is it?		
27 – Jack & The Beanstalk Writing		
28 – Acrostic Poem		

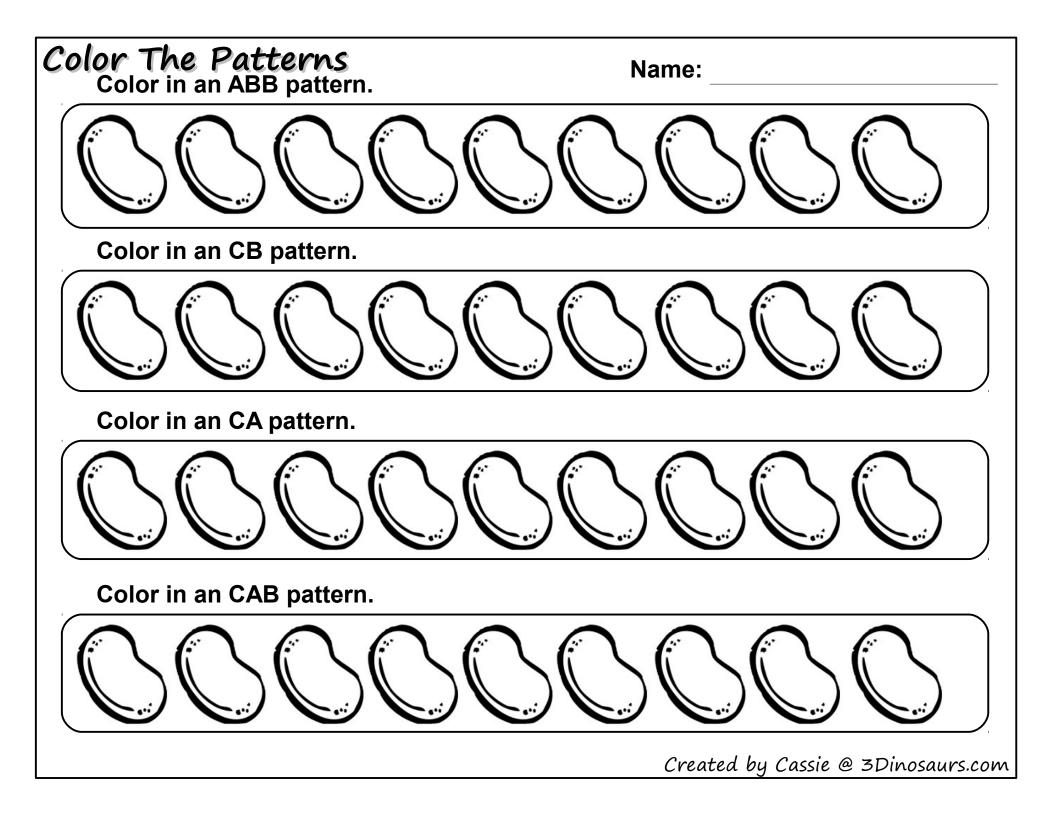
3-8 - Solid 9-14 - Da 15-16 – W 17 – Color 18 - 20 - 221-23 – C 25 – Matc 26 – 9 Pie 27-29 – M 30-31 – SI 32-34 - D 35 – Color

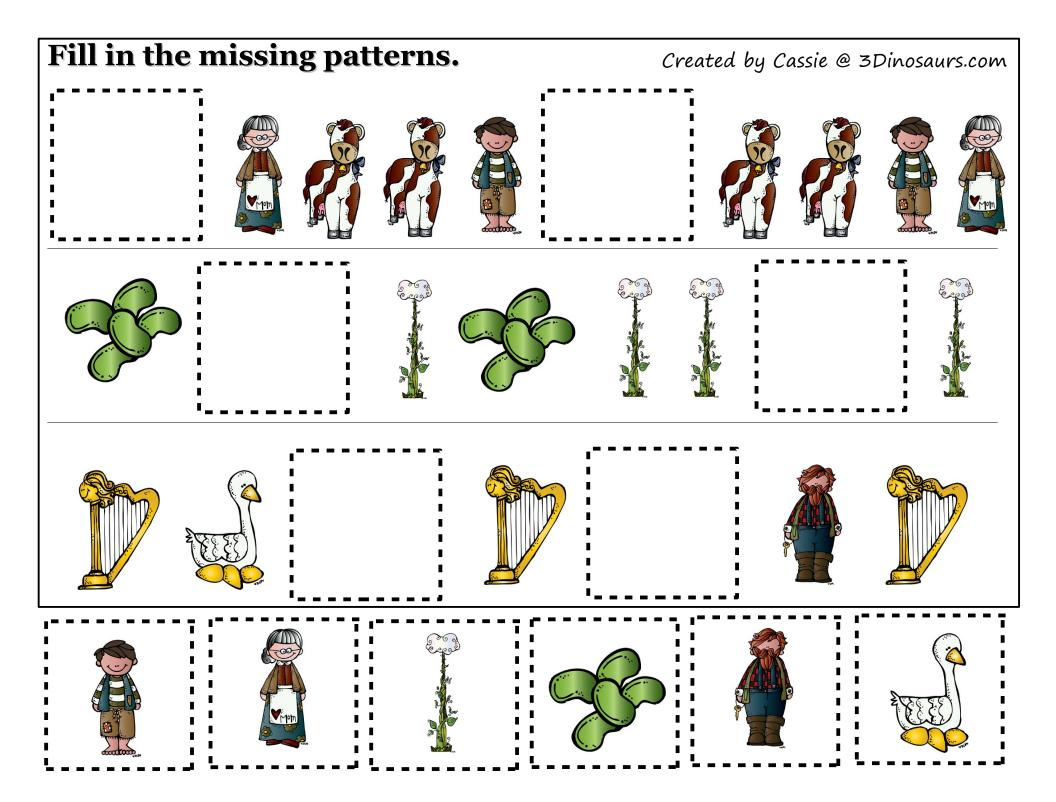
#### **Part 2**

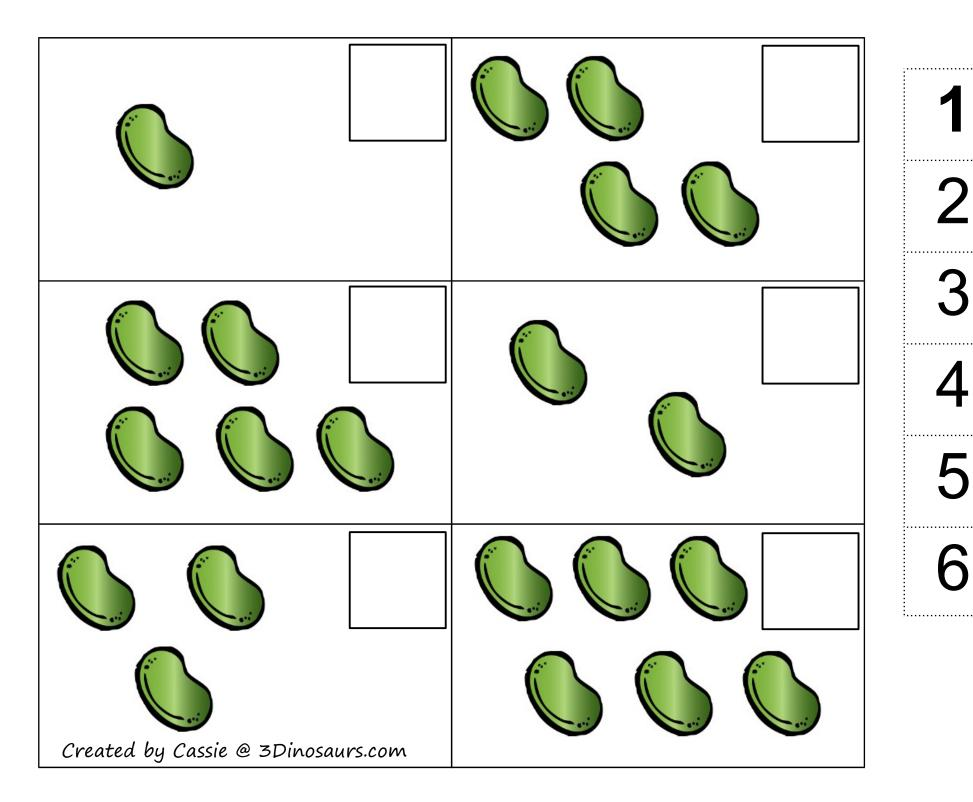
#### **Part 3**

Part Cards th One Is Different t Comes Next? ewriting Practice ern Cards atching Cards 4 Piece Puzzles 10 Piece Puzzle Dot the B & J Trace the B & J or the Story bel the Begging Sound hat Number Bag is it? tk & The Beanstalk Writing ostic Poem	<ul> <li>3 – Begging Sound</li> <li>4 – Size Sequencing</li> <li>5-6 – Wall Cards</li> <li>7-10 – Trace Begging Sound</li> <li>11-12 – Trace the Word</li> <li>13-14 – Write the Word</li> <li>15-20 – Write about the Word</li> <li>21-26 – Color &amp; Trace the Word</li> <li>27 – Color by Size</li> <li>28-33 – Hands on Math Pages (Addition, Subtraction, Greater than/Less Than, Counting)</li> <li>34-35 - Addition &amp; Subtraction Pages</li> <li>36 – Word Problem Questions</li> </ul>	<ul> <li>3 - Color the Pattern</li> <li>4 - Fill in the Missing Pattern</li> <li>5 - Number Cut and Paste</li> <li>6 - Make Rhyming Words</li> <li>7 - Beanstalk Number Lines</li> <li>8 - Roll &amp; Cover</li> <li>9 - Measure the Beanstalk</li> </ul>
<b>Tot Pack</b> Id Line Prewriting Dashed Line Prewriting Which One is Different or by Size 2 Piece Puzzles Color the Bean Book tch Cards iece Puzzle Match Single Page Shape Tracing Dot the Letter: $B - J - G$ or the Letter G		

Created by Cassie @ 3Dinosaurs.com




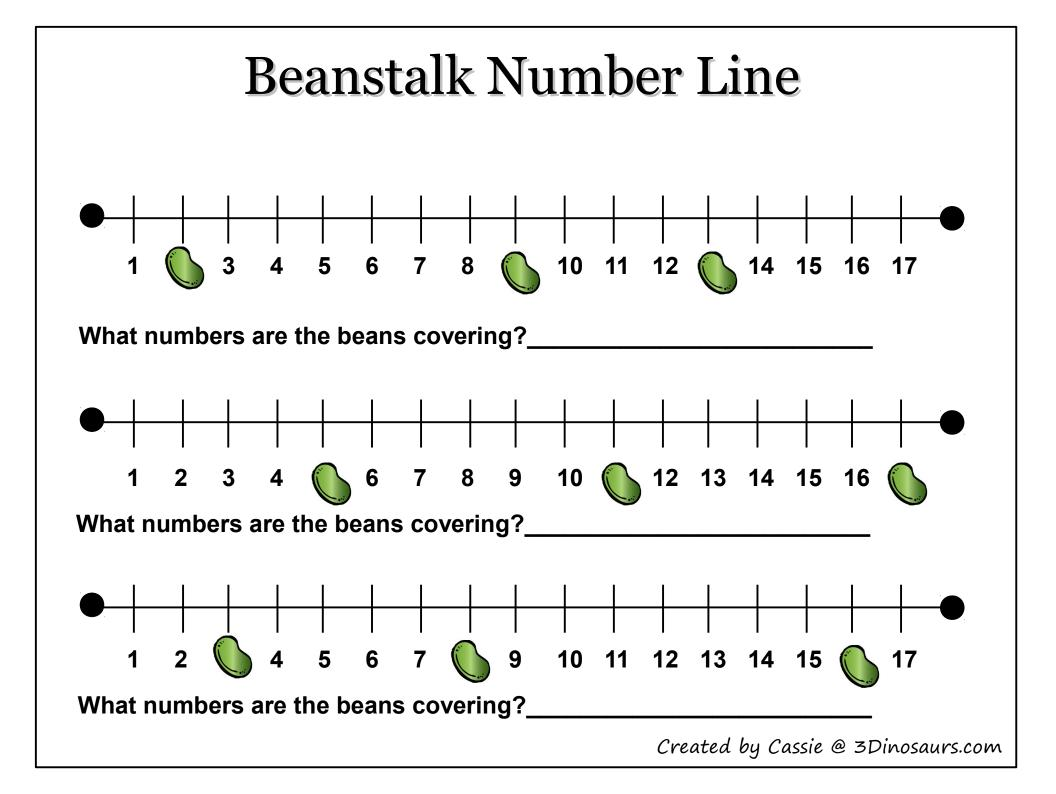


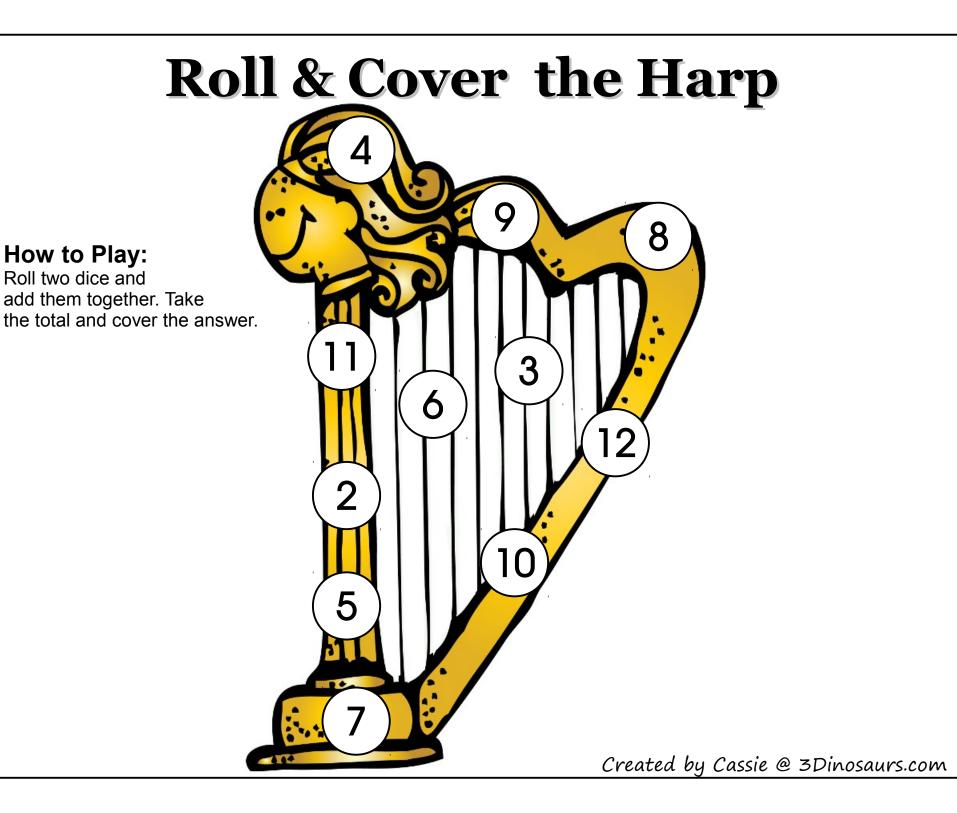


## Help the Jack Make Rhyming Words

Jack needs help learning some new words, help him find more words that rhyme.







### Measure the Beanstalks Name:\_

Measure the beanstalks using a ruler, paper clips or cubes. Created by Cassie @ 3Dinosaurs.com

