

Nativity Pack 2 Part 3

Thanks for stopping by and downloading my Nativity Pack. Be sure to download Part 1, 2 & Tot Pack.

If you would like to share this file please link directly to the web page or Blog and not to the pdf file. This pack was made to be used with your toddler or preschooler. This is for your own personal use. Please don't sell or host these files anywhere.

Please read the <u>Terms of Use</u>. If you have any questions please let me know.

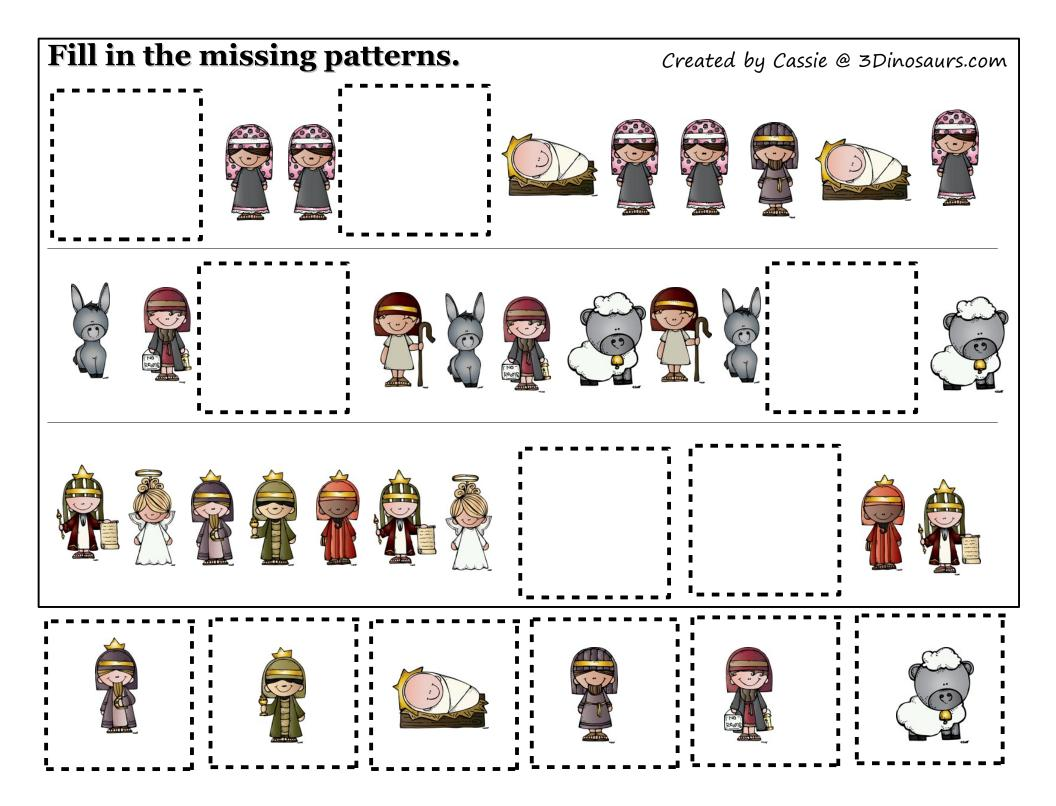
Thanks!

3Dinosaurs.com



Graphics from: Nativity 2012 and Nativity by

Melonheadz Illustrating and Doodles



Color by Letter Nativity Words

- a red j red
- b orange k orange
- c yellow I yellow
- d green
- e purple
- f blue
- g black
- h brown
- i gray
- q brown r - gray

m - green


n - purple

o - blue

p - black

- s red
- t orange
- u yellow
- v green
- w purple
- x blue
- y black
- z brown

Color by Letter Nativity Words










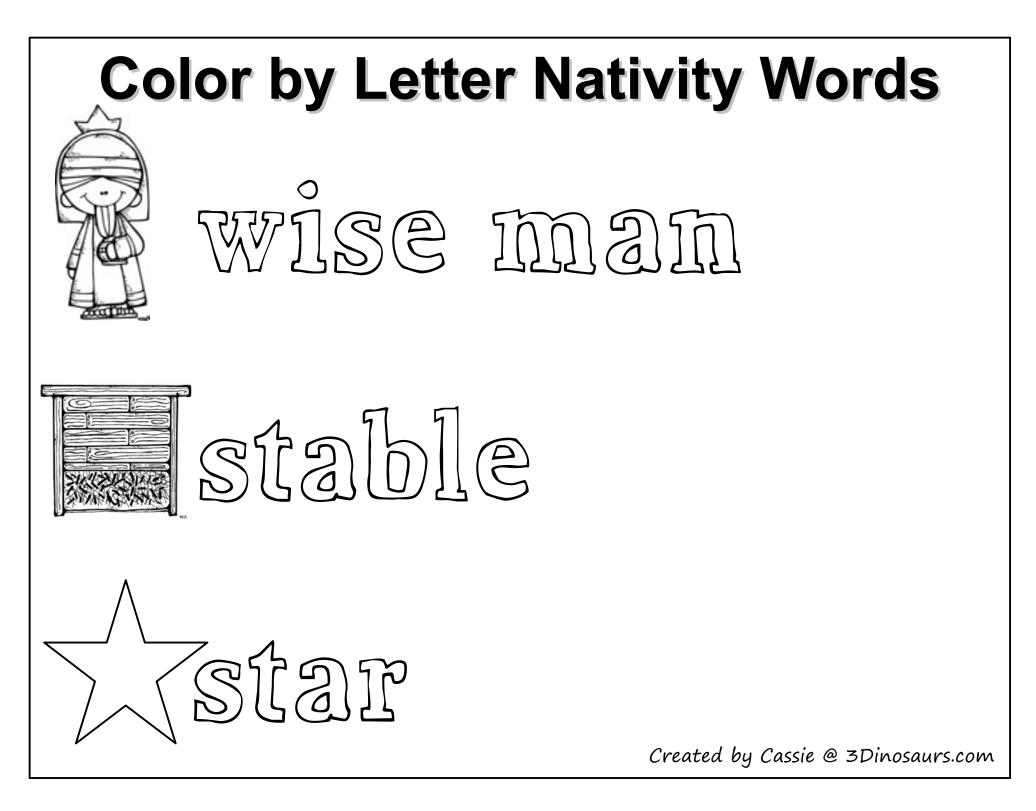




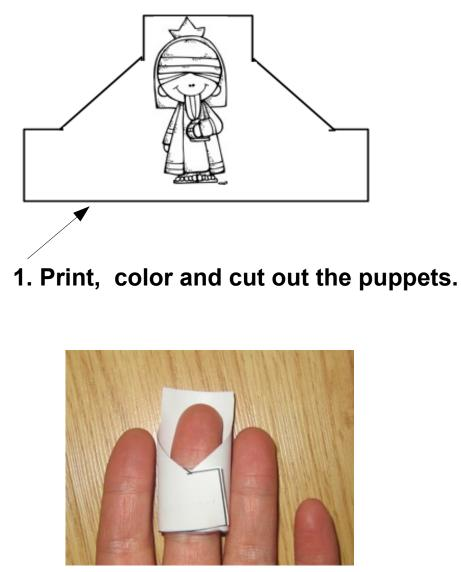








Nativity Finger Puppets Instructions



2. Fold the puppet around the finger

Created by Cassie @ 3Dinosaurs.com



3. Tape or glue the back of the puppet together.



4. Your finished puppet can be used as a finger puppet or make your own nativity scene.

