

Thanks for stopping by and downloading my Summer Olympics pack. Be sure to download Part 1, 2, & 3.

If you would like to share this file please link directly to the web page or Blog and not to the pdf file.

This pack was made to be used with your toddler or preschooler. This is for your own personal use. Please don't sell or host these files anywhere.

Please read the <u>Terms of Use</u>. If you have any questions please let me know.

Thanks! 3Dinosaurs.com



Graphics: <u>Summer Olympics Sports Kids</u>, <u>Summer Olympics Sports Kids Clip Art</u>, <u>Tennis Kids</u>, <u>Sports Balls</u>, <u>Sports Ball Clip Art</u>, <u>Basketball Kids</u>, <u>Soccer Kids</u>, <u>& Gymnastic Kids</u>.

Purchased from Scrappin Doodles



Summer Olympics Pack Index

<u>Part 1</u>

3-8 – 3 Part Cards 8-14 – Which one is Different
15-19 - What Comes Next?
20-22 - Prewriting Practice
23-24 – Pattern Cards
25-30 – Matching Cards
31-38 – 4 Piece Puzzles
39-43 – 10 Piece Puzzles
44-47 Clip & Count to 15

<u>Part 2</u>

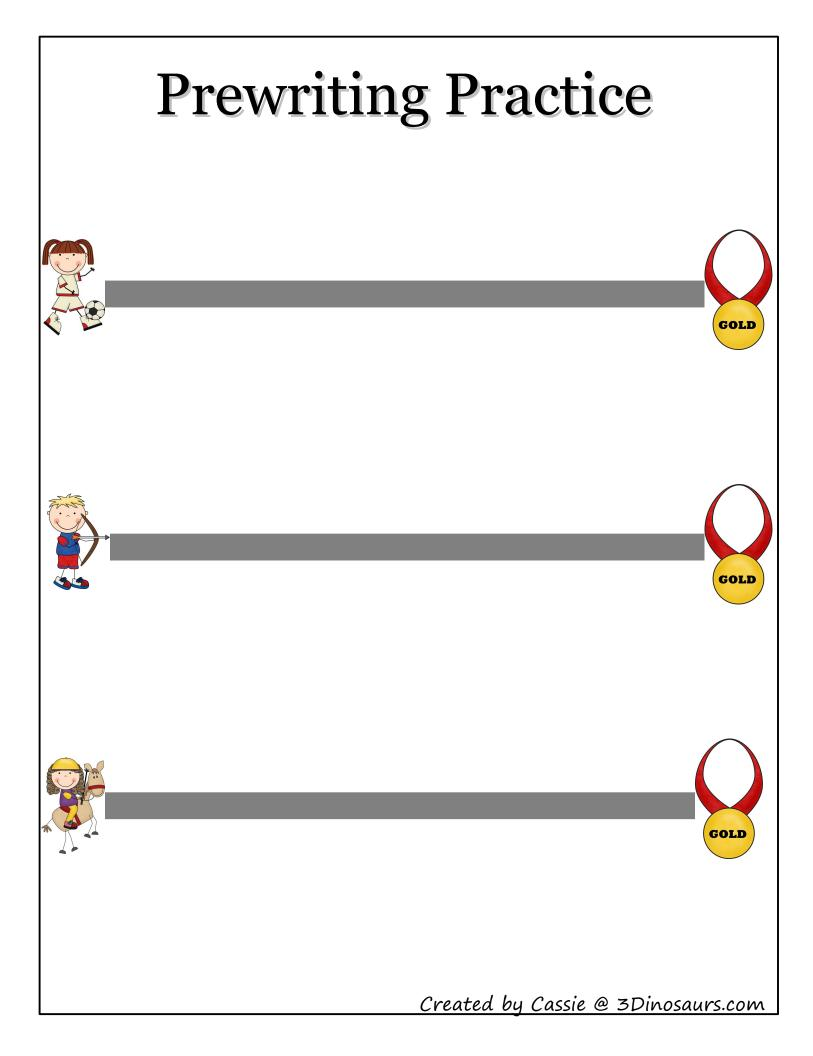
3-5 – Begging Sound
6-7 Find the Same
8 – Cutting Practice
9 – Size Suquencing
10-11 – Sorting
12 – Sorting by Size
15-20 – Wall Cards
21-26 – Trace Begging Sound
27-32 – Trace the Word
33-38 – Write the Word
39-44 – Medal Math Hands on Page
(Addition, subtraction, Greater Than/Less Than, Counting)

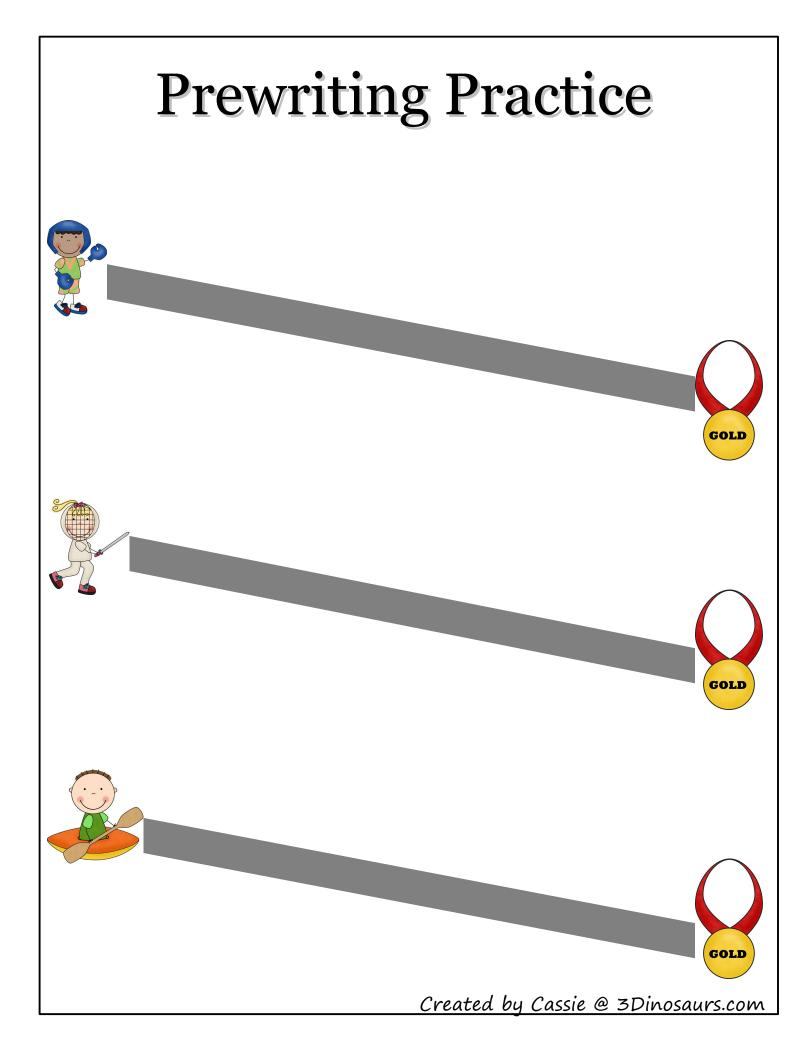
<u>Part 3</u>

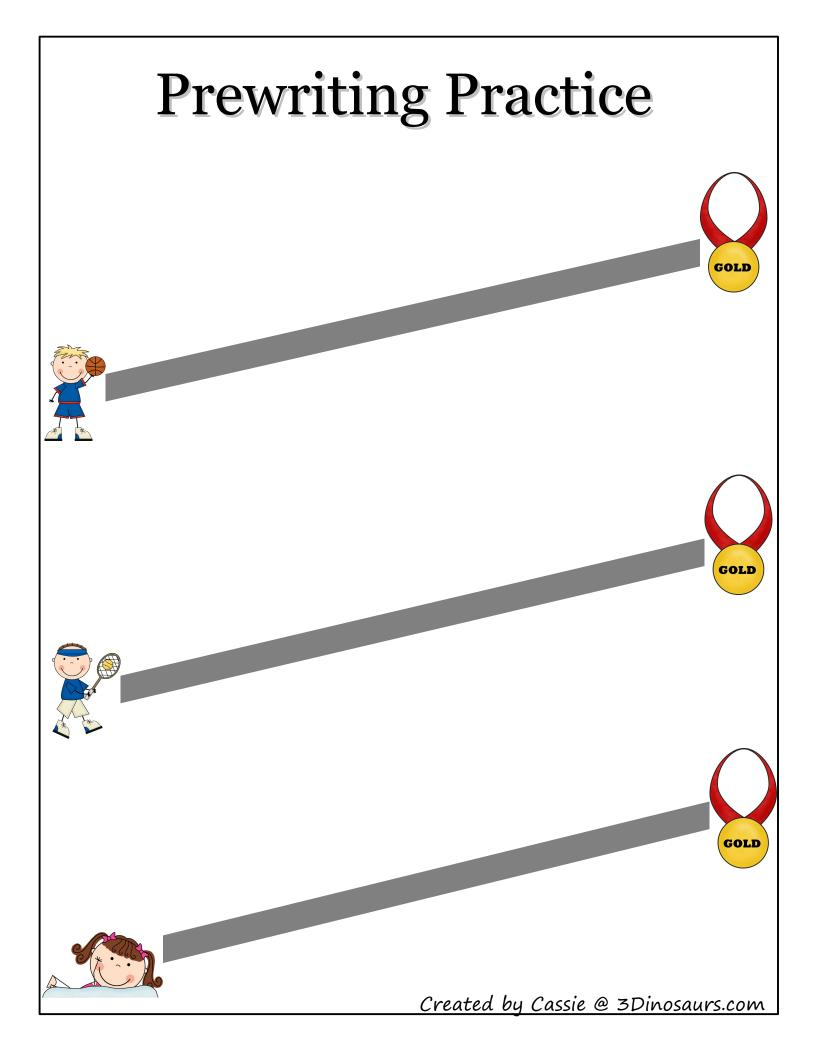
3-5 – Color the Pattern
6 – Color by Size
7-9 - Fill in the Missing Pattern
10- 13 – Read Write and Count the Room
14-20 – 8 page Small Books
20 – Ring Color By Number
21 – Dot Marker Olympic Rings
22-26 – Stamp Begging Sound

Tot Pack

3-5 - Solid Line Prewriting 6 - Counting 7 – Cutting Practice 8-16 – 2 Piece Puzzle 17-19 – Color the Ring Book 21-23 – Matching Cards 24 - 9 Piece Puzzles



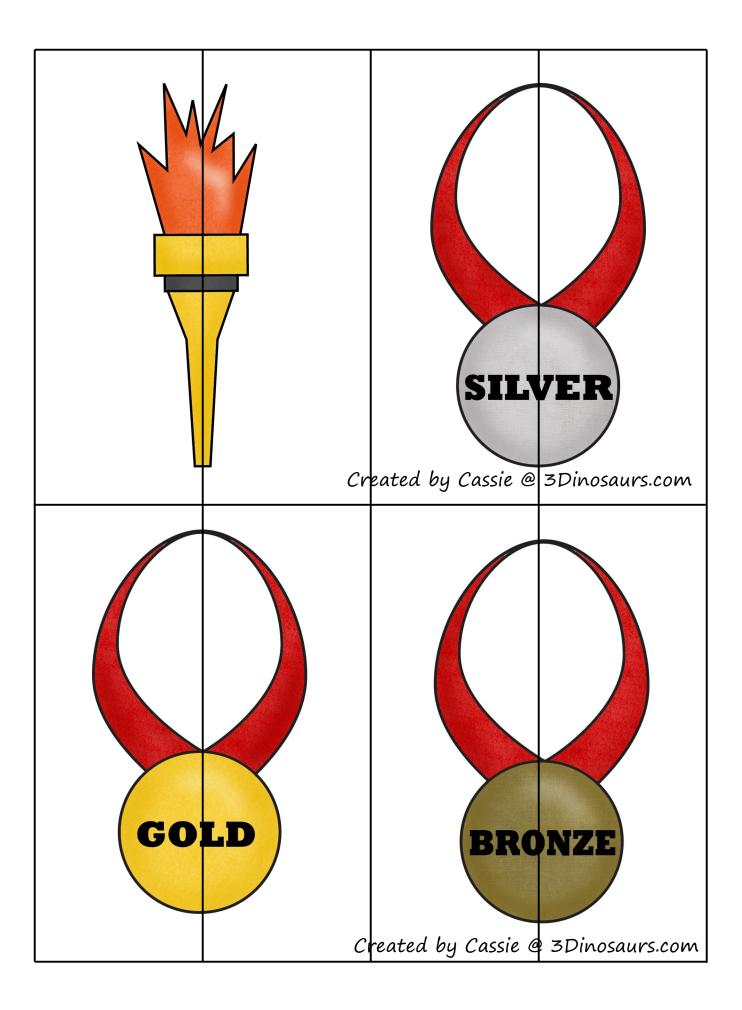





seven Normalization Seven No
eight
nine
0 ten


Cutting Practice

















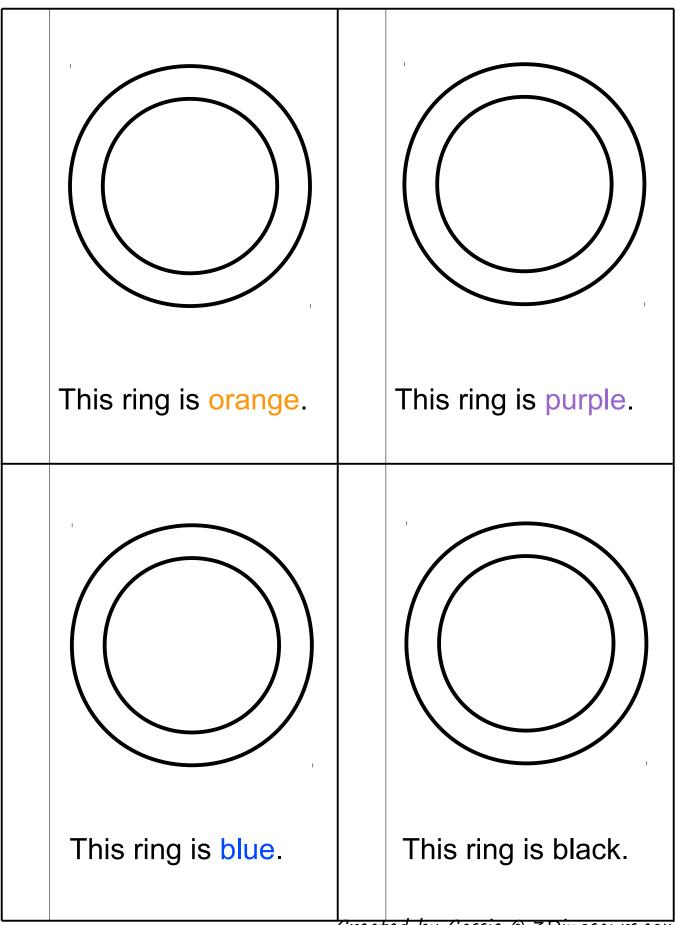


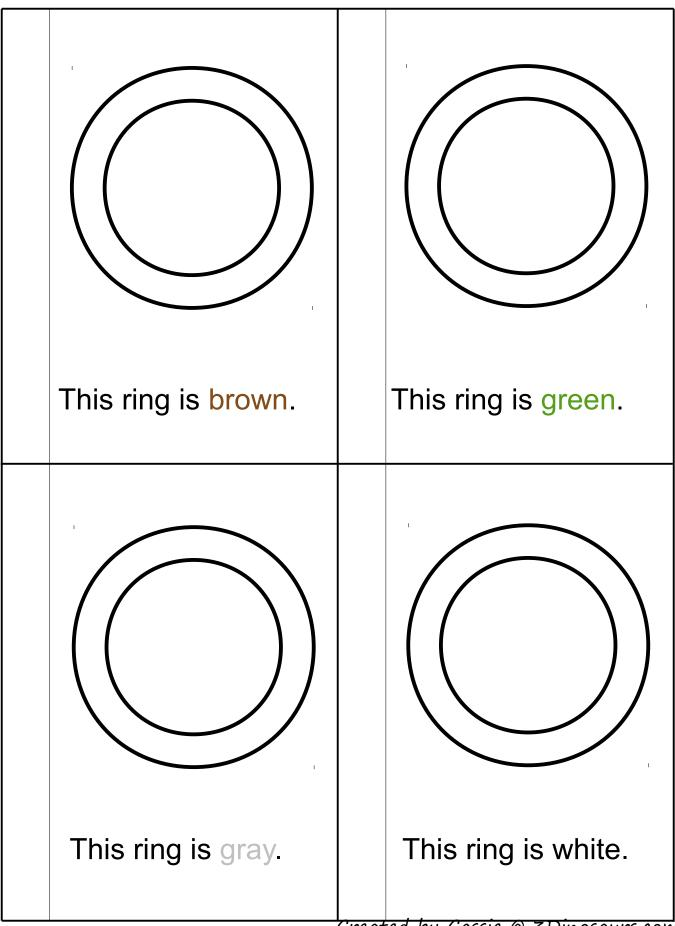












Matching Cards

On the following pages print it out twice. You can cut up both and use as a matching cards. Or leave one as is and let child match the cards to the sheet.




9 Piece Puzzle

On the last page for younger children copy this page twice and use one as a template to help them finish the puzzle.



For younger children copy this page twice and use one as a template to help them finish the puzzle.

Created by Cattile & 2Dinasaurscom




Created by Cassie @ 3Dinosaurs.com



Created by Cassie @ 3Dinosaurs.com



Created by Cassie @ 3Dinosaurs.com



For younger children copy this page twice and use one as a template to help them finish the puzzle.