



Thanks for stopping by and downloading my Shelf Elf. Be sure to download Part 2 & Tot Pack.

If you would like to share this file please link directly to the web page or Blog and not to the pdf file.

This pack was made to be used with your toddler or preschooler. This is for your own personal use. Please don't sell or host these files anywhere.

Please read the <u>Terms of Use</u>. If you have any questions please let me know.

Thanks! 3Dinosaurs.com

Graphics from: Shelf Elf and North Pole by Melonheadz Illustrating and Doodles



## Shelf Elf Pack Index

### <u>Part 1</u>

3-4 – 3 Part Cards 5 – Good Bad chart 6 – Tracing One Rule 7- Which One Is Different 8 - What Comes Next? 9-10 - Prewriting Practice 11 – Pattern Cards 12 – Matching Cards 14-15 Size Sorting 16 – Writing Sentence 17 – Write Name 19-21 - Trace & Color 22 – Cutting Practice 23 – Elf Sorting 24-31 – 4 Part Puzzles 32-34 - 10 part Puzzles 35 - Elf Matching 36 – Begging Sounds 37-- 38 Wall Cards 39-40 – Write begging Sound 41-42 - Trace word 43-44 – Write word 45-50 – Math Pages (Counting, Subtraction, Addition, Greater Than Less Than) 51-58 – Dot Marker Pages

## <u>Part 4</u>

3-4 – Stamp the Letter
5 –Color the ABCs
6 – Roll & Cover
7 – Elf Writing Paper

### <u>Part 2</u>

3 – Color the Pattern
3-6 – Writing Elf name
7 – Graph the Room
8 – Fill in the Missing Pattern

Part 3


3 – Mixed up word matching
4 – Color the Same
5 – Scout Elf Color by Size
6 – Dot the Ee & Ss
7-10 Roll & Count with Questions
11-12 – Count & Graph
13-14 Addition & Subtraction
15 - Shelf Elf Writing
16-17 – Trace the E and S
18-19 Scout Else Count Down
20 – Write words starting with "scoutelf" letters
21 – Scout Else flying connection the dots.

#### **Tot Pack**

3-5 - Solid Line Prewriting
6-9 - 2 Part Puzzles
10-12 - Color the Elf Book
14-16 - Matching Cards
17 - 9 Piece Puzzles

#### <u>Tot Pack2</u>

3-5 - Solid Line Prewriting
6-11 – Dashes Line Prewriting
12-13 Which one is Different
14-15 – Circle the Size
16 – Cutting Practice
17-19 – Matching Pages
20-21 – Roll and Count
22-23 - Shape tracing
24-25 - Dot the Letter S & E
26-27 – Lacing Cards



Created by Cassie @ 3Dinosaurs.com

		NORLH Poler
scout elf	Santa	North Pole
	S.(19US NORTH POLC	
bells	letter	Mrs Clause
		Nicelise
fireplace	Christmas Tree	naughty - nice list


Created by Cassie @ 3Dinosaurs.com





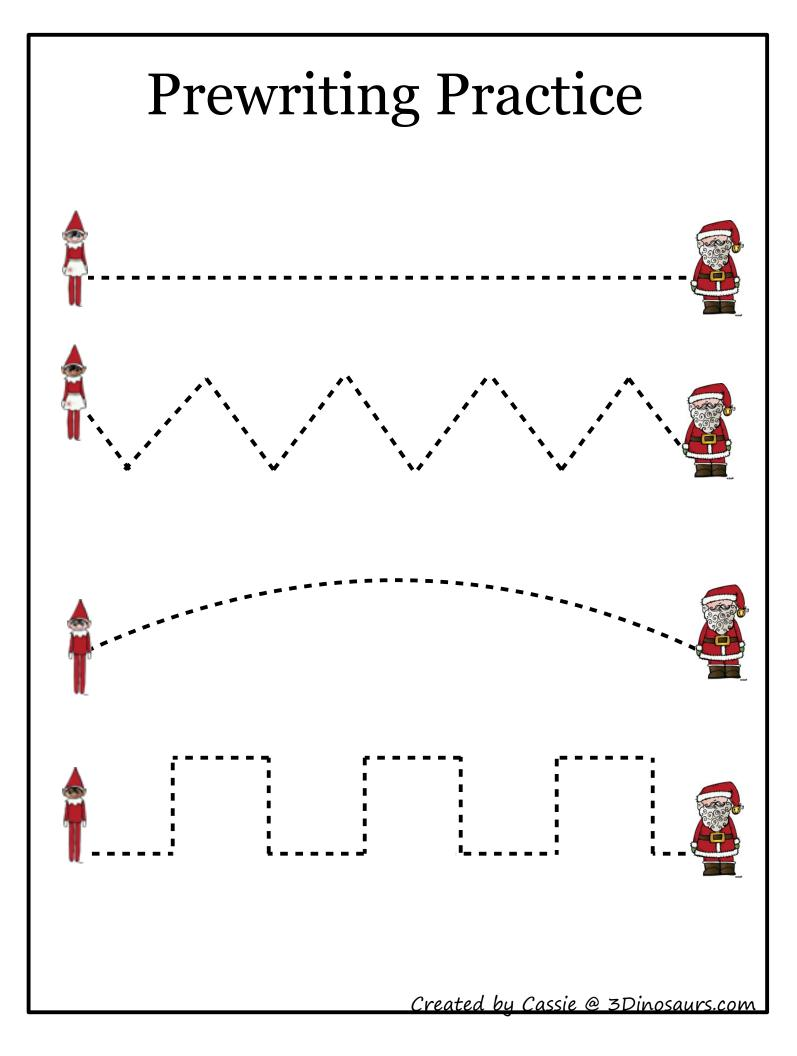










Created by Cassie @ 3Dinosaurs.com







Created by Cassie @ 3Dinosaurs.com



Created by Cassie @ 3Dinosaurs.com



Created by Cassie @ 3Dinosaurs.com


## Size Sorting





Created by Cassie @ 3Dinosaurs.com


Created by Cassie @ 3Dinosaurs.com		
Large	Medium	Small


Writing	
Scout Elf	No To
Write a sentence about your Sco	ut Elf.
· · _ · · · _ · · · · _ · · · _ · · · _ · · · _ · · · _ · · · _ · · · _ · · · _ · · · _ · · · _ · · · _ · · · _ · · · _ · · · _ · · · _ · · · · _ · · · · _ ·	
· · _ · · · _ · · · · · · · · · · · · · · · · · · · ·	· - · · - ·
· · _ · _ · _ · _ · · _ · · _ · · _ · · _ · · _ · _ · _ · _ · _ · _ · _ · _	
· · _ · _ · / / / / / / / / / / _ /	
	Created by Cassie @ 3Dinosaurs.com



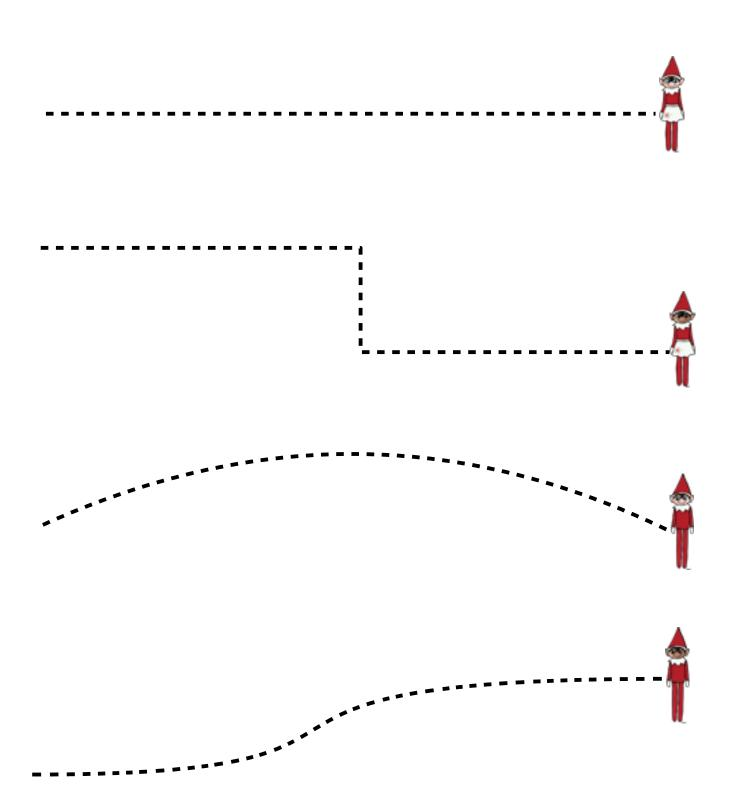









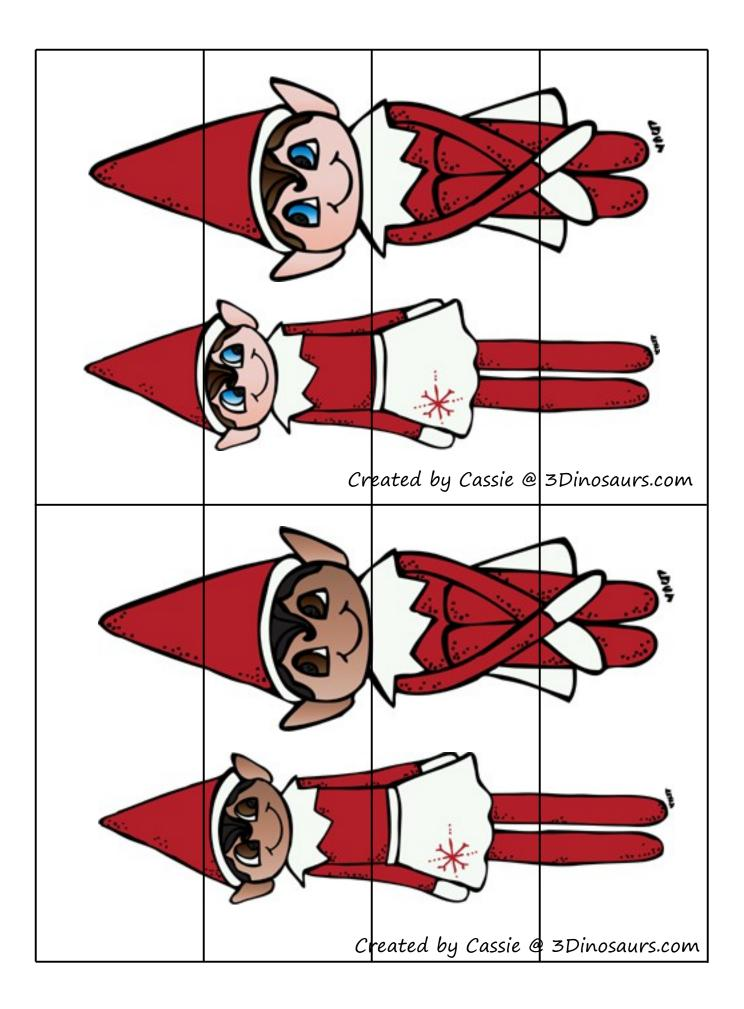
## **Cutting Practice**

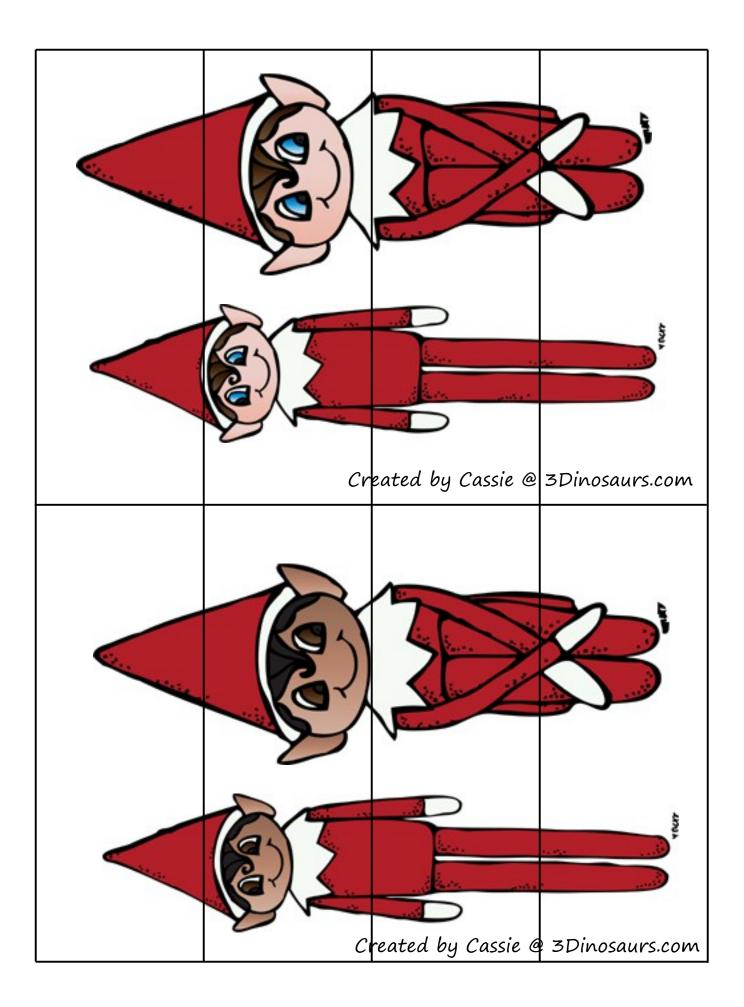






### Cut out the items below and sort them.












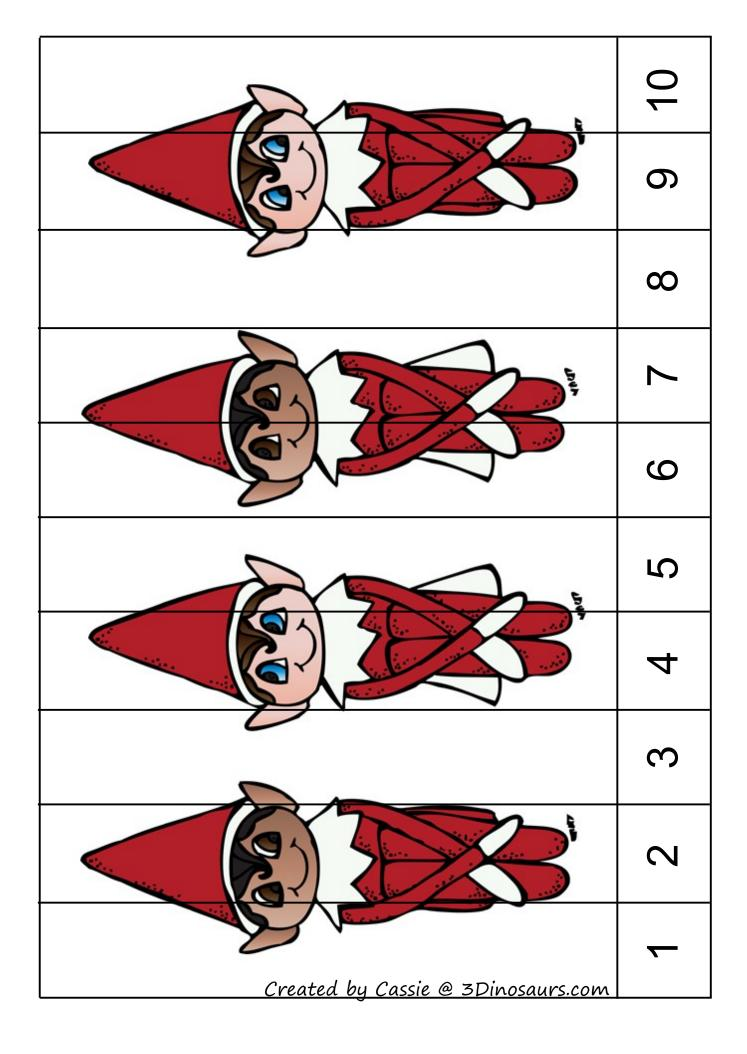


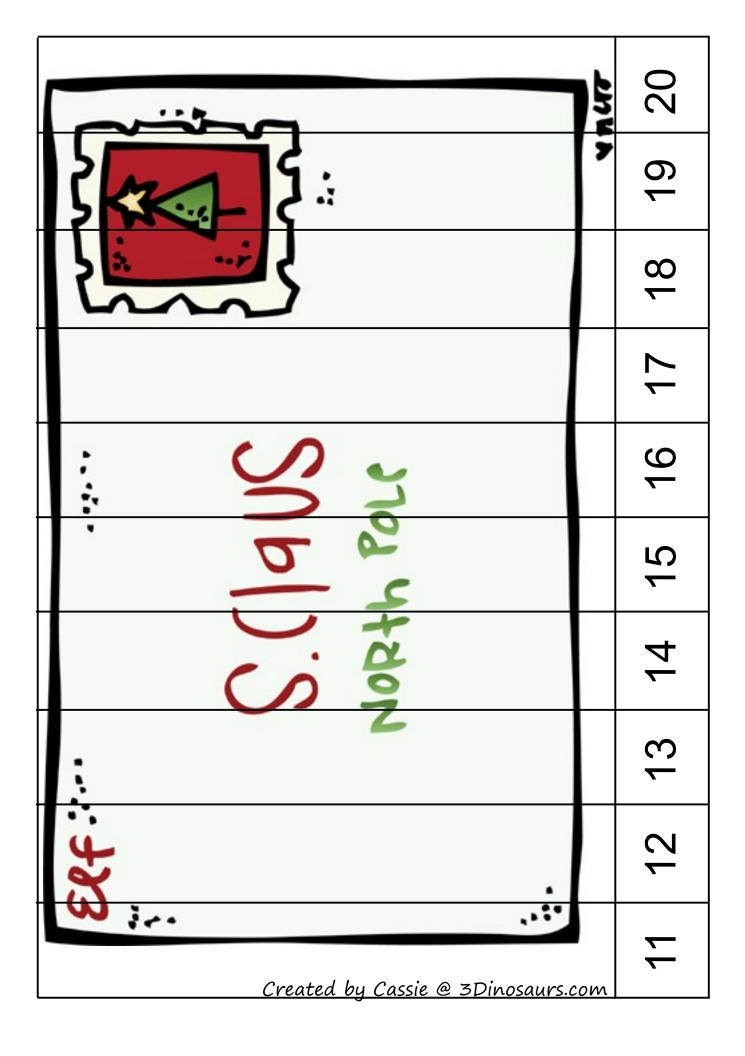

















# **Elf Matching**




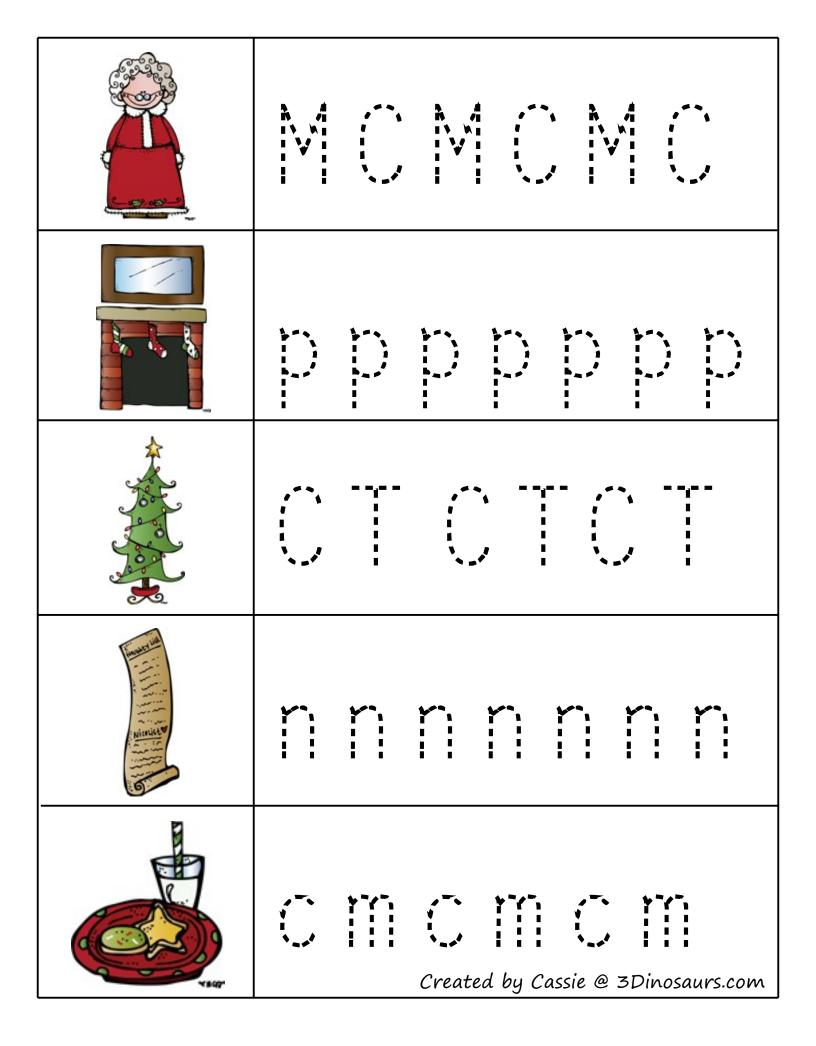


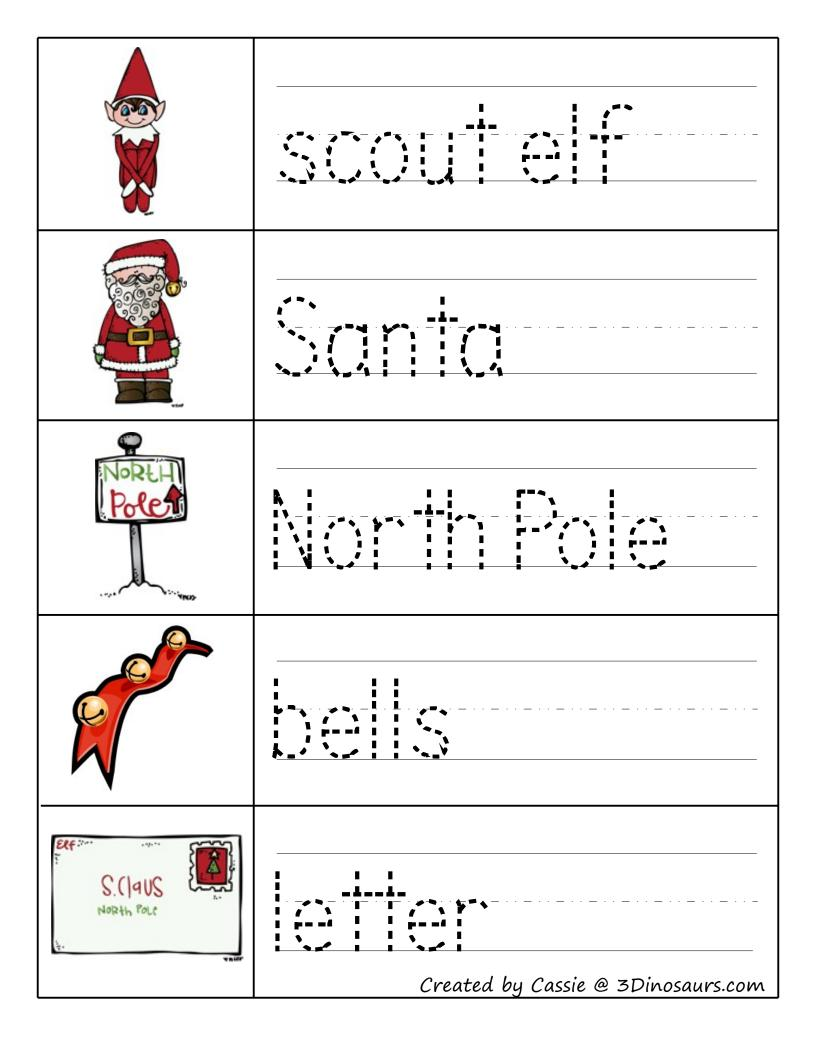
Created by Cassie @ 3Dinosaurs.com









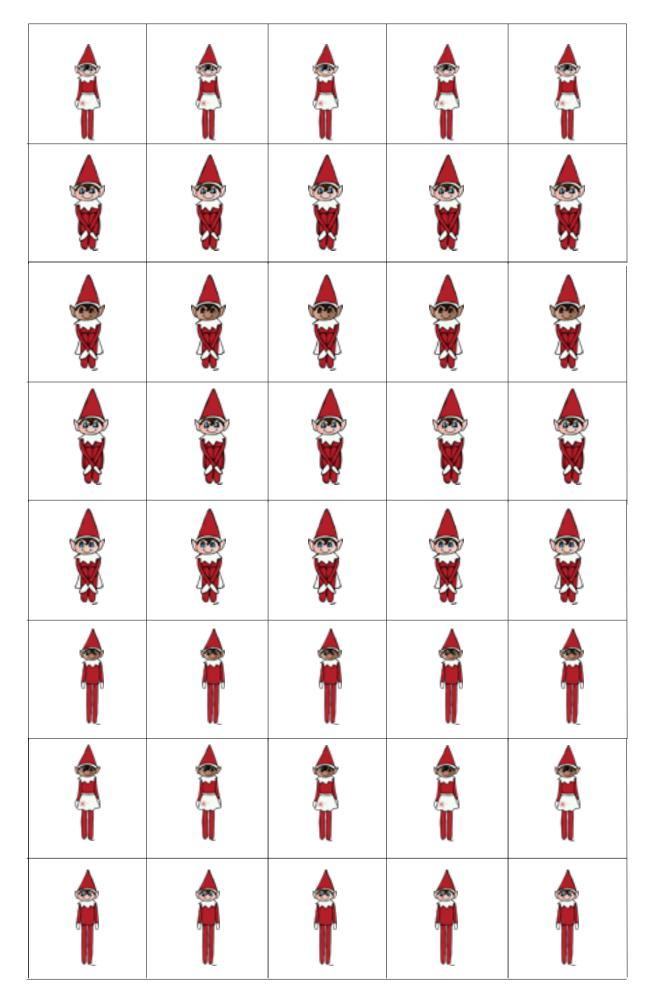





Poler Inorthing	
S.C. AUS NoRth Pole	Created by Cassie @ 3Dinosaurs.com


Linux Viet	
	  Created by Cassie @ 3Dinosaurs.com


0		>	<	
1	2	3	4	5
6	7	8	9	10
1	2	3	4	5
6	7			10
11	12	13	14	15
				20




Created by Cassie @ 3Dinosaurs.com




























Created by Cassie @ 3Dinosaurs.com

