

Thanks for stopping by and downloading my Superhero Pack. Be sure to download Part 2, 3 & Tot Pack.

These printables are provided *FREE* of charge. Please do share my printables. But please remember that all of my printables are for personal use. You cannot claim these printables or sell them as your own. All the printables and pictures are the property of 3 Dinosaurs.

Please DO

Download the files to your computers and print them off for personal use. Direct people to the blog or site when sharing with others. Give proper credit back to 3 Dinosaurs when blogging about our files.

You May Not

Link directly to the pdf file.

Alter my files in any way.

Store them on your website in any format.

Seek to use these to drive traffic to your site or sell them in any way.

Print off and sell them to others.

Web Site
Facebook
Twitter
RSS
Google +

Please remember this is about being Honest.

I reserve the right to change this policy at any time.

Please read the <u>Terms of Use</u>. If you have any questions please let me know.



Thanks! 3Dinosaurs.com



Graphics: Purchased from Melonheadz Illustrations

Superhero Pack Index

Part 1

3-6 - 3 part Cards

7 - Which One Is Different

8 - What Comes Next?

9-10 - Prewriting Practice

11 - Prewriting Patterns

12 – Pattern Cards

13-14 - Matching Cards

15-18 – 4 Piece Puzzles

19-23 – 10 Piece Puzzles (1-10, 11-20, Skip

counting by 2, 5, 10)

24 - Color by Size

25 - Dot the Letter S

26-27 – Trace the letter S (Print & Cursive)

28-29 - Superhero Count & Graph

30-31 – Dot the ABCs Uppercase &

Lowercase

32–33 Dot the Number (1 to 20, by 5 from 5

to 100)

Part 2

3 – Beginning Sounds

5-6 - Pocket Chart Wall Cards (Print &

Cursive)

7-10 – Trace Beginning Sound (Print &

Cursive)

11-12- Trace the Word (Print & Cursive)

13 – Write the Word

14-15 - Size Sorting

16-20 – Write a Sentence About the Word

21-25 – Beginning Sound Trace and Color

26-27 - Cutting Practice

28 - Sorting Superhero & Kids

29-30 - Superhero ABC Writing

Part 3

3- Color the Pattern

4 – Fill in the Missing Pattern

5-6 – Superhero Writing Paper

7 - Count Cut and Paste

8-11 – Superhero Tile Words

12-14 – Roll & Cover (Counting, Adding &

Multiplication)

15-18 – Superhero theme Sentences (Reading, Color, Trace, and Cut & Paste)

Tot Pack

3-8 - Solid Line Prewriting

9-14 - Dashed Line Prewriting

15 – Which One is Different

16-17 – 2 Piece Puzzles

18-20 – Color the Superhero Book

21-23 - Color the Superhero Shape Book


25 - Matching Cards

26 - 9 Piece Puzzle

27-29 - Superhero Matching pages.

30-31 – Shape Tracing

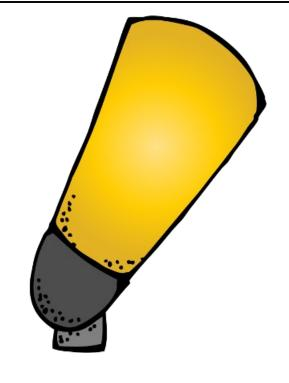
32-33 - Dot the Letter S









city



spotlight



mask

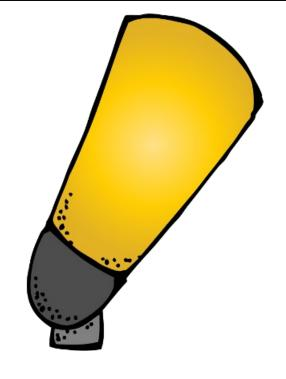









city



spotlight



mask



Which One is Different?





















































What comes Next?


















































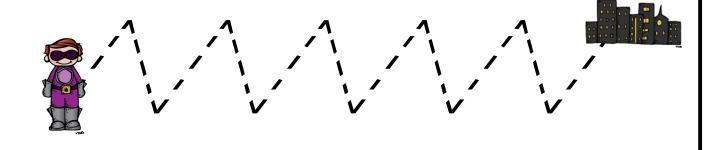
Prewriting Practice




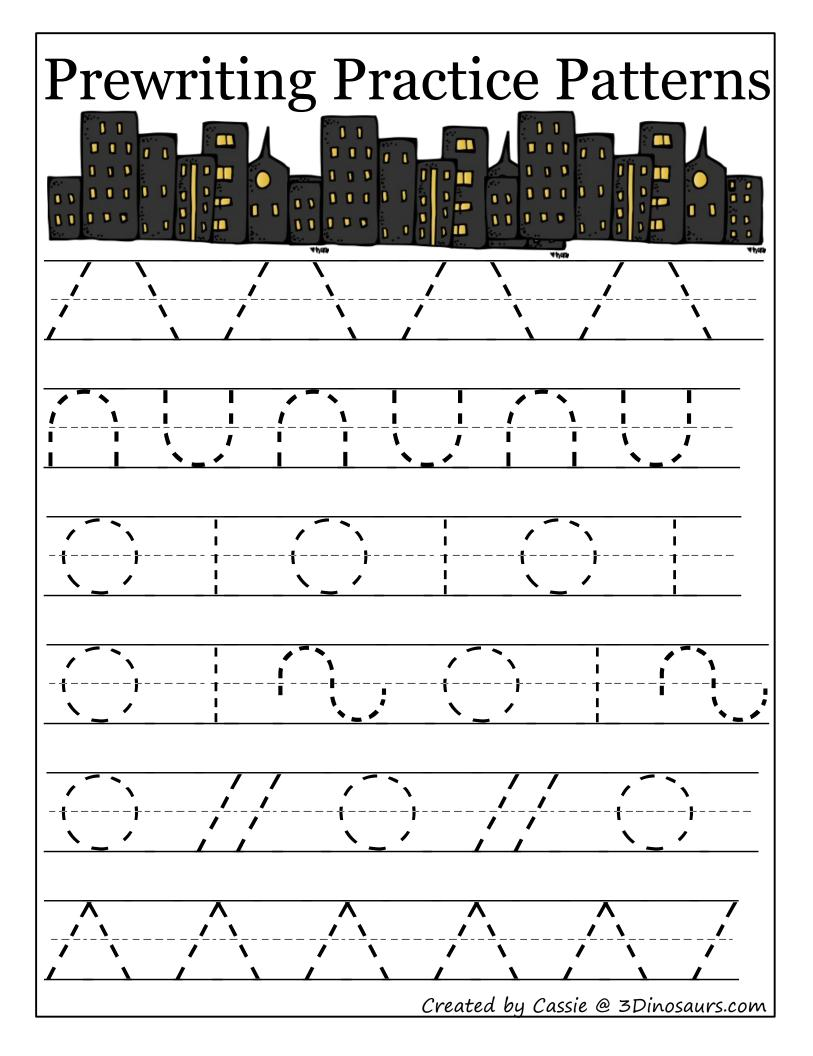
Prewriting Practice

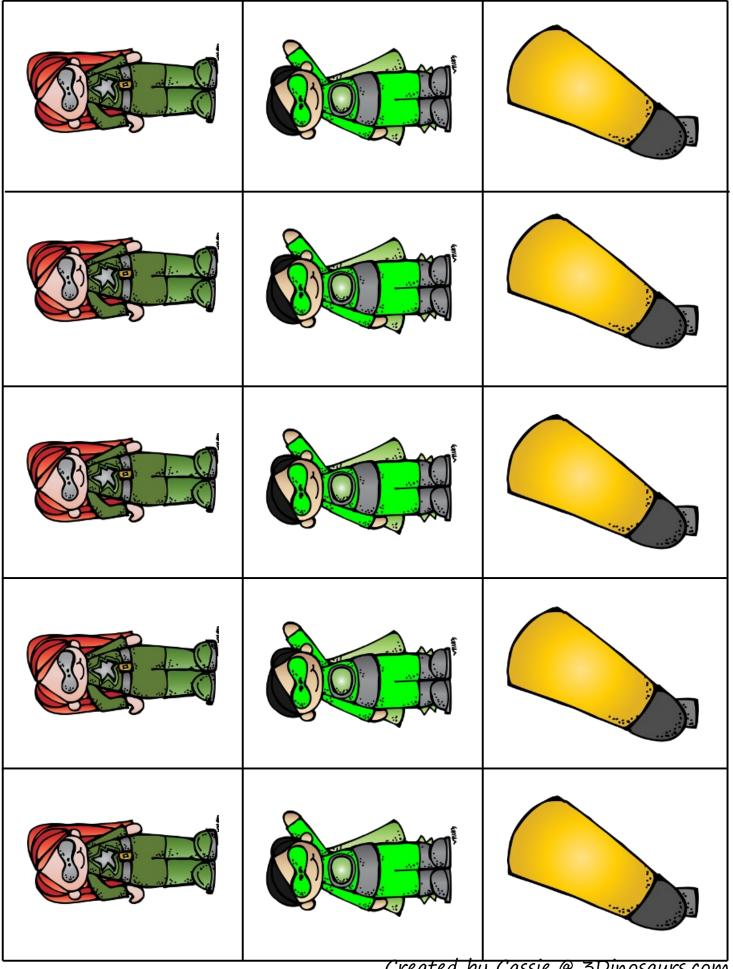














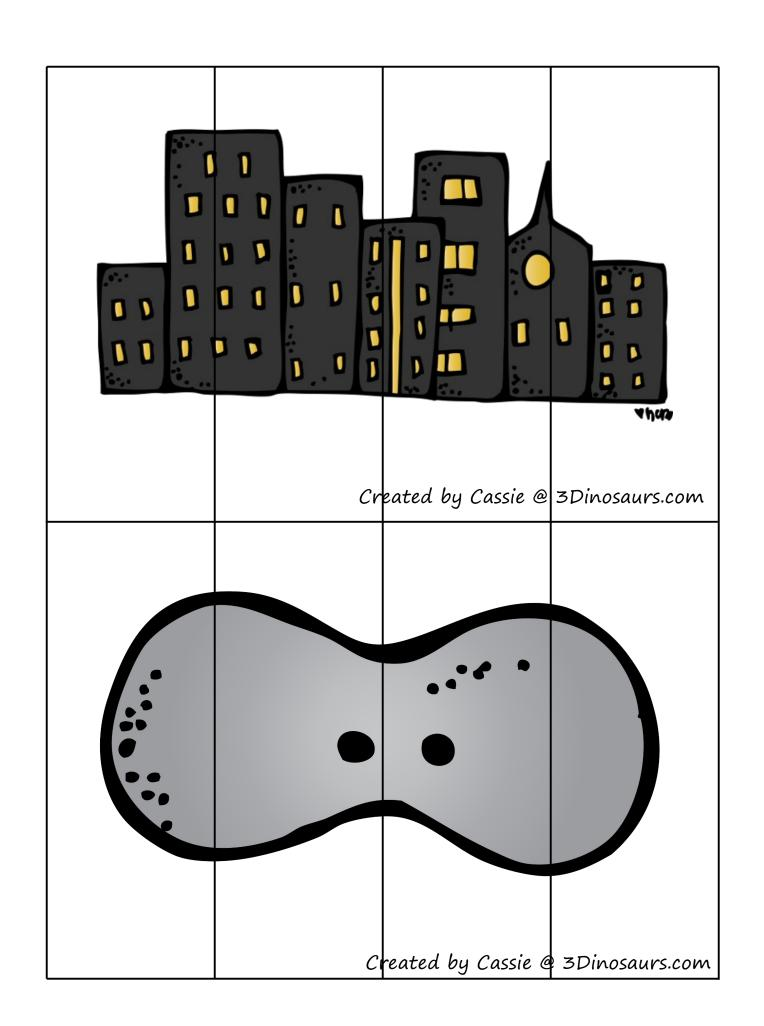
Created by Cassie @ 3Dinosaurs.com





Created by Cassie @ 3Dinosaurs.com





Created by Cassie @ 3Dinosaurs.com

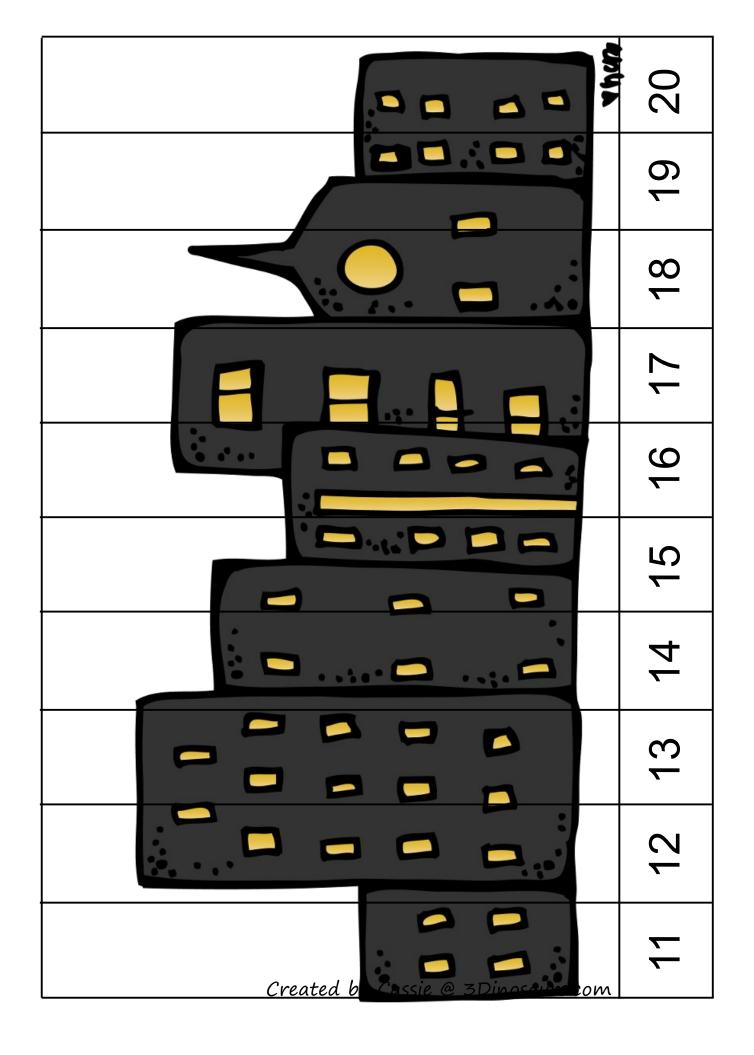











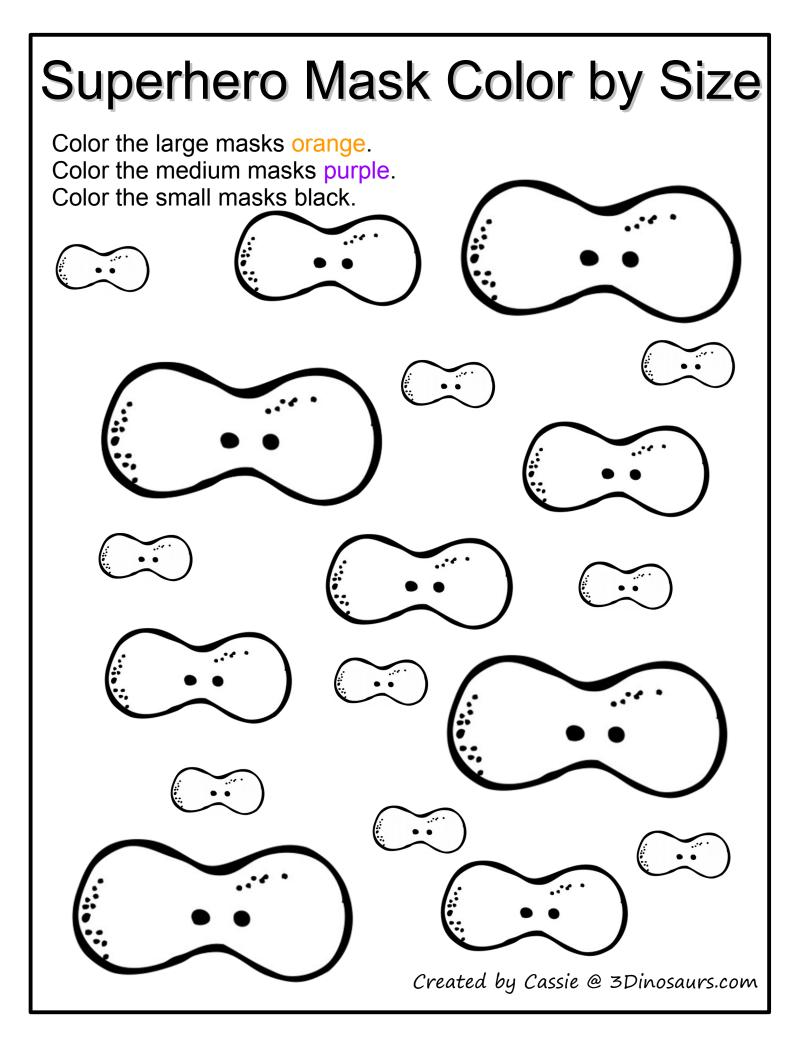





















Color all the letter Ss's.

S		S	S	i	
S) (e)	S		S	S
H		G	S	S	g
S		S	Q	S	S
y		M	S	j	S






Superhero Count and Graph




—		D					
(Pil)	{20}						
			- Tab	75			
Constally Constall TD'							


Superhero Count and Graph



Dot the ABCs




Dot the ABCs



Dot the Numbers by 5 to 100

Help the Superhero take off. Skip Count by 5 to help her take off. Cover the numbers as you find them.



Dot the Numbers 1 to 20

Help the Superhero take off. Count from 1 to 20 to help him take off. Cover the numbers as you find them.

