

Turkey Pack Part 3

Thanks for stopping by and downloading my Christmas Learning Pack. Be sure to download Part 1, 2 & Tot Pack.

These printables are provided *FREE* of charge. Please do share my printables. But please remember that all of my printables are for personal use. You cannot claim these printables or sell them as your own. All the printables and pictures are the property of 3 Dinosaurs.

Please DO

Download the files to your computers and print them off for personal use.

Direct people to the blog or site when sharing with others.

Give proper credit back to 3 Dinosaurs when blogging about our files.

You May Not

Link directly to the pdf file.

Alter my files in any way.

Store them on your website in any format.

Seek to use these to drive traffic to your site or sell them in any way.

Print off and sell them to others.

Please remember this is about being Honest.

I reserve the right to change this policy at any time.



3Dinosaurs.com

Please read the <u>Terms of Use</u>. If you have any questions please let me know.



Dinosaurs


Graphics: Purchased from Melonheadz Illustrations

Turkey Pack Index

| Part 1 | Part 2 | Part 3 |
|---|---|--|
| 3-5 - 3 part Cards 6 - Which One Is Different 7 - What Comes Next? 8-9 - Prewriting Practice 10 - Pattern Cards 11 - 10 Piece Puzzles (1-10) 12 - Feather Color by Size 13 - Turkey Feather Count and Circle 14 - Label the Turkey 15 - Dot the T 16-17 - Trace the T (Print and Cursive) 18-19 Do the ABC Uppercase & Lowercase 20 - Dot the Numbers: Skip Counting by 5s 21 - Dot the Numbers: Skip Counting by 10s 22 - Turkey Color by Number 23-24 Turkey Number Matching 25 - Turkey Color by Direction | 3-4 –Beginning Sounds 5-7 – Size Sorting 8 – Sentence Writing Page 9 – Trace & Write Sentence 10 – Trace & Color Turkey 11-12 – Cutting Practice 13–14 – Pocket Chart Cards 15-18 – Trace Beginning Sounds 19-20 – Trace the Word 21-22 – Write the Word 23 – Describe the Turkey 24 – Turkey Acrostic Poem 25 – Addition Problems 26 – Fill in the Missing Numbers 27 – Turkey Multiplication 28 – Turkey Addition | 3- Color the Pattern 4 – Fill in the Missing Pattern 5 – What Comes Next? 6 – Turkey Rhyming Words 7 – Super Turkey Number Line 8 – Roll & Cover Addition 9 – Roll & Cover Multiplication 10 – Write Beginning Sound Words 11 – Measure the Feathers |
| Tot Pack 3-8 - Solid Line Prewriting 9-14 - Dashed Line Prewriting 15-16 - Which One is Different 17-19 - Color the Turkey 21 - 9 Piece Puzzle 22-23 - Shape Tracing 24 - Dot the Letter T | | |

Color The Patterns Color in an AB pattern.


Name:




Color in an BBA pattern.




Color in an CAA pattern.



Color in an ABC pattern.





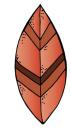
What comes next? Created by Cassie @ 3Dinosaurs.com







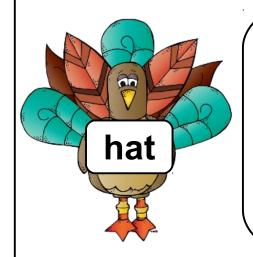






Help the Turkey Make Rhyming Words

The turkeys are trying to make more rhyming words. Help them find 4 more rhyming words.




1. _____

2.

3.

4. _____




1.

2.

3.

4. _____




1. _____

2. _____

3. _____

4. ____



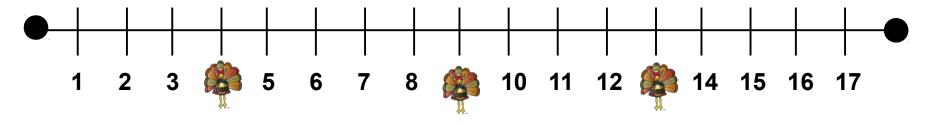
^ 1.

2.

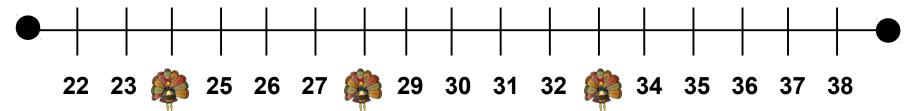
3. _____

4. _____

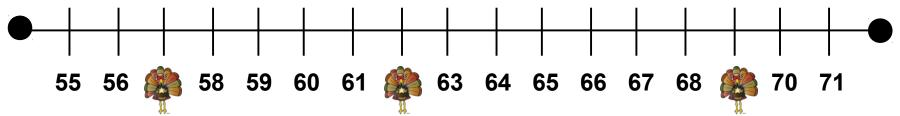
Super Turkey Number Line



What numbers are the super turkeys covering?_____



What numbers are the super turkeys covering?_____



What numbers are the super turkeys covering?___


Turkey Roll & Cover

Directions: Take two 6 sided dice and Roll them together. Add up the total And cover the number they add up to. Created by Cassie @ 3Dinosaurs.com

Turkey Roll & Cover Multiplication

How to Play:

Roll two 6 sided dice and multiply them together and cover the answer. Record your answers below.



Turkey Writing

Name:

Write words that start with the same beginning sound as the picture below!

2.


3. _____

Ц.

5.

6.

7.



Measure the Turkey Feathers Name:______

Measure the feathers using a ruler, paper clips or cubes.

