

Swing Into Summer Learning 2nd Grade Week One: Zoo

Thanks for downloading Swing Into Summer Learning Week One: Zoo. Be sure to Check out the other weeks as they come out!

These printables are provided *FREE* of charge. Please do share our printables. But please remember that all of our printables are for personal use. You cannot claim these printables or sell them as your own. All the printables and pictures are the property of 3 Dinosaurs & Royal Baloo.

Please DO

Download the files to your computers and print them off for personal use.

Direct people to the blog or site when sharing with others.

Give proper credit back to 3 Dinosaurs & Royal Baloo when blogging about our files.

Graphics: Purchased from Melonheadz Illustrations,

KPM Doodles . Mycutegraphic.com, Whimsy Clips

and Scrappin Doodles.

You May Not

Link directly to the pdf file.

Alter my files in any way.

Store them on your website in any format or any any upload type (facebook, sharing sites etc)

Seek to use these to drive traffic to your site or sell them in any way.

Print off and sell them to others.

Please remember this is about being Honest. We reserve the right to change this policy at any time.

Thanks Erin @Royal Baloo & Cassie @3 Dinosaurs



http://royalbaloo.com/ Facebook Twitter RSS Google + http://www.3dinosaurs.com/ Facebook Twitter RSS Google +





₩Veek 1 Day 2: Language Activities




Roll & Trace the -ock words.

| • | clock | stock |
|-----|-------|-------|
| • | block | shook |
| •• | knock | dook |
| • • | rock | sook |
| | stock | block |
| | orook | mook |

Write a sentence using one of the words above.

Write the correct ay or ai word for Each picture below.



Copyright 3Dinosaurs.com & RoyalBaloo.com



Week 1 Day 2: Money Questions



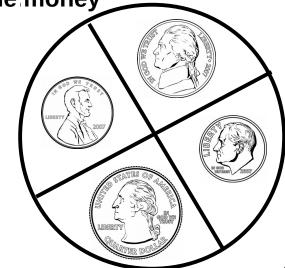
Answer the following question and show your work.

You have 5 quarters, 11 dimes and 15 Pennies, How much money do you have?

You have 3 quarters, 2 dimes, 4 nickles and 12 pennies, How much money do you have?

Spin and count the money

Use a pencil and paperclip to make your spinner.
Write in the coin amount in the equations below and then add the the money.



Write in your spins and total the coins





Color the word cold:

| Write the | e word | cold: | | | |
|-----------|--------|-------|--|--|---|
| | | | | | _ |
| | | | | | |

| Use cold in a sentence. | | | | | |
|-------------------------|---------------|---|--------------|---|-------------|
| | | | | | |
| | | - | | - | |
| | - | | | | |
| | | | | | |
| | | | - | | |
| | | | | | |
| | | | | | |
| | | | | | Q |

Copyright 3Dinosaurs.com & RoyalBaloo.com


| cold | green | pull | cold |
|------|-------|------|-------|
| best | cold | wish | cold |
| cold | wish | cold | pull |
| cold | best | cold | green |



Week 1 Day 2: Direction Coloring



Read the directions and color the images at the square.



Color the zebra east of the tiger black.

Color the peacock west of the elephant blue.

Color the giraffe north of the zebra yellow.

Color the elephant south of the peacock gray.

Color the zebra north of the tiger red.

Color the tiger south of the zebra orange.

Color the elephant north of the peacock purple.

Color the peacock east of the elephant green.

Color the tiger east of the giraffe yellow.